

Lane County

Tax Distribution Detail

For March 01 - 31, 2020

Funds Distributed on April 13, 2020





To all Lane County Taxing Districts:

Below is a summary, and detailed documents, showing the amount paid to your district either by LGP deposit or by ACH on April 13, 2020 for taxes collected 03/01/20 through 03/31/20; along with Forest Product Revenue.

The summary sheets are in alphabetical order however you may notice we have combined information for those of you who collect for multiple districts.

To find your detailed Fund Revenue Distribution sheet(s), please do a search (**Ctrl+F**) for your specific identifying fund-code located to the left of your district name. If you need to search for multiple districts, utilize Adobe's prior screen navigation keyboard shortcut (**Alt + Left Arrow**) which acts as a browser "back" button.

These reports are also available on our website at https://lanecounty.org/cms/One.aspx?portalId=3585881&pageId=4082568. If you have any questions please contact: Andrew Bemiller at andrew.bemiller@lanecountyor.gov or

Crystal Nevins at crystal.nevins@lanecountyor.gov

^{*}Please note: Since early 2017, Lane County has posted all tax distribution reports online. Please note that Lane County will no longer be providing year end summary reports. All distribution information will be available at our website anytime. Please contact us if you need any assistance navigating to our website or obtaining your districts detailed information.



Fund-Code 45-4114	<u>District Name</u> Alsea School District 7J	Tax Distribution 37.09	CG UR Taxes	<u>Timber Sales</u>	<u>Total</u> 37.09
60-6004	Bailey Spencer Rural Fire Protection District	531.20	-	-	531.20
45-4052	Bethel School District 52	62,140.66		_	62,140.66
45-4052 47-4521	Bethel School District 52 Bethel School District 52 Bond	19,137.59	-	<u> </u>	19,137.59
				(66.22)	
45-4090	Blachly School District	1,169.67	-	(66.32)	1,103.35
67-6705	Blue River Water District	83.28	-	-	83.28
50-5005	City of Coburg	2,842.85	-	-	2,842.85
50-5006	Coburg Urban Renewal	1,456.85	-	-	1,456.85
50-5010	City of Cottage Grove	17,937.87	0.43	-	17,938.30
50-5015	City of Creswell	3,890.42	-	-	3,890.42
50-5030	City of Eugene	466,980.80	-	-	466,980.80
50-5031	Eugene Urban Renewal Downtown	9,103.96	-	-	9,103.96
50-5033	Eugene Urban Renewal Riverfront	9,606.44	_	-	9,606.44
50-5032	Eugene Urban Renewal SL Downtown	-	_	-	-,,,,,,,,,,,,
50-5037	Eugene 10	0.01	<u>-</u>	_	0.01
50-5038	Eugene TD93-06	0.03			0.03
50-5034	Eugene Urban Renewal Special Levy-Riverfront	-			-
50-5039	City of Eugene-Eug93-06TD	_	<u>-</u>	_	
50-5041	City of Eugene-Eug97-05	-	-	-	-
50-5035	City of Florence	10,460.09	-	-	10,460.09
50-5042	City of Florence - Local Option	-	-	-	-
50-5040	City of Junction City	10,417.18	-	-	10,417.18
50-5045	City of Lowell	553.82	-	-	553.82
50-5050	City of Oakridge	4,063.58	_	_	4,063.58
50-5055	City of Springfield Glenwood Urban Renewal Dist.	126,438.77	-	-	126,438.77
50-5057		3,682.72	-	=	3,682.72
50-5056	Springfield Downtown UR	2,751.77	-	-	2,751.77
81-8101 81-8102	Lane County Metropolitan WW Ser District LANE COUNTY MWWSDIL	1.67	-	<u>-</u>	1.67
		6 120 02			6 120 02
50-5060	City of Veneta	6,129.93	-	-	6,129.93
50-5065	City of Westfir	491.29	-	-	491.29
60-6008	Coburg REDD Road	2,442.65 28.80	-	<u>-</u>	2,442.65 28.80
62-6008	Coburg RFPD - Bond		-	-	
45-4040	Creswell School District 40	19,069.07	-	-	19,069.07
67-6707	Creswell Water Control District	11.12	-	-	11.12
45-4066	Crow-Applegate-Lorane School District 66	6,461.23	-	167,733.27	174,194.50
05-0000	Lane Education Service District	27,899.10	0.02	5,095.49	32,994.61
45-4071	Lowell School District 71	5,355.10	-	-	5,355.10
45-4079	Marcola School District 79J	4,840.11	-	-	4,840.11
68-9010	Dearborn Island Water Control	19.13	-	-	19.13
60-6020	Dexter Rural Fire Protection District	1,341.52	-	-	1,341.52
74-0000	Dexter Sanitary Dist.	44.36	-	-	44.36
60-6028	Eugene Rural Fire Protection District	1,454.87	-	-	1,454.87
45-4004	Eugene School District 4J	462,496.46	-	-	462,496.46
69-6925	Fern Ridge Library District	2,562.12	-	_	2,562.12
45-4028		24,685.67		<u> </u>	
	Fern Ridge School District 28J				24,685.67
68-6830	Fertile District Improvement	5.74	-	-	5.74
67-6710	Glenwood Water District	678.61	-	-	678.61
60-6032	Goshen Rural Fire Protection District	2,548.08	-	-	2,548.08
60-6048	Pleasant Hill Rural Fire Protection District	1,498.91	-	-	1,498.91



Fund-Code	District Name	Tax Distribution	CG UR Taxes	Timber Sales	<u>Total</u>
45-4155	Harrisburg School District 7	728.28	-	-	728.28
45-4055	Harrisburg School District/Wyatt	0.06	-	-	0.06
47-4111	HARRISBURG SCHOOL DISTRICT	202.73	-	-	202.73
60-6034	Hazeldell Fire District	596.19	-	-	596.19
67-6715	Heceta Water District	4.41	-		4.41
60-6036	Junction City Rural Fire Protection District	5,084.97	-	-	5,084.97
45-4069	Junction City School District 69	26,910.53	-	-	26,910.53
68-6835	Junction City Water Control District	1,062.88	-	-	1,062.88
68-6836	Junction City Water Control District-SPECIAL	135.10	-	-	135.10
60-6039	Lake Creek Rural Fire Protection District	449.20	-	106.03	555.23
60-6086	Lake Creek RFPD - GAP Bond	-	-	-	-
48-4180	Lane Community College	105,938.75	0.06	19,199.45	125,138.26
24-1789	LANE COUNTY General Fund	161,874.44	0.10	-	161,874.54
24-1900	LANE COUNTY General Fund (Late file penalty)	1,373.24	-	-	1,373.24
290-170	Lane County Local Option	67,200.81	-	-	67,200.81
36-1706	Lane County General Obligation Bonds	80.96	-	-	80.96
56-0001	CAFR Interest Tier 1&2	56,993.94	-	-	56,993.94
24-0109	Lane County Misc Fees	(480,891.59)	-	-	(480,891.59)
242-576	Lane County Ext Svc Local Option - OSU	1,890.65	-	342.44	2,233.09
60-6040	Lane Fire Authority	16,947.24	-	-	16,947.24
60-6030	Lane County Fire District #1	651.42	-	-	651.42
69-6950	Lane Library District	1,608.05	-	-	1,608.05
45-4143	Lincoln County School District 143	923.77	-	-	923.77
45-4165	Lincoln County School District 165	0.05	-	-	0.05
45-4170	Linn-Benton-Lincoln ESD	112.44	-	-	112.44
60-6042	Lorane Rural Fire Protection District	405.91	-	-	405.91
60-6044	Lowell Rural Fire Protection District	1,836.50	-	-	1,836.50
60-6087	Lowell RFPD - GAP Bond	-	-	-	-
57-0000	Manufactured Structure Ombudsman Fee	172.78	-	-	172.78
60-6060	Mapleton Fire Department	360.41	-	-	360.41
45-4032	Mapleton School District 32	3,276.76	-	-	3,276.76
67-6725	Marcola Water District	46.07	-	-	46.07
60-6072	McKenzie Fire & Rescue	5,543.42	-	-	5,543.42
62-6072	McKenzie RFPD - Bond	0.02	-	-	0.02
67-6727	McKenzie Palisades Water Supply Corp	23.36	-	-	23.36
45-4068	McKenzie School District 68	7,141.29	-	-	7,141.29
60-6045	Mohawk Valley Rural Fire Protection District	2,931.38	-	-	2,931.38
60-6046	Monroe Rural Fire Protection District	114.43	-	-	114.43
45-4102	Monroe School District 1J	294.66	-	-	294.66
64-0000	Noti Lighting	0.25	-	-	0.25
45-4076	Oakridge School District 76	6,075.33	-	-	6,075.33
55-0000	Oregon Dept. of Forestry	1,018.96	-	-	1,018.96
55-0001	Oregon Dept. of Forestry	1,227.61	-	<u> </u>	1,227.61
55-0002	Oregon Dept. of Forestry	1,747.99	-	-	1,747.99
55-0003	Oregon Dept. of Forestry	2,269.57	-	-	2,269.57
45-4001	Pleasant Hill School District 1	15,963.69	-	-	15,963.69
75-0000	Port of Siuslaw	1,212.44	-	(1.92)	1,210.52



Fund-Code	District Name	Tax Distribution	CG UR Taxes	Timber Sales	<u>Total</u>
67-6735	Rainbow Water & Fire District	5,636.67	-	-	5,636.67
70-7010	River Road Park & Rec District	7,252.29	-	-	7,252.29
70-7011	River Road Park & Rec GAP Bond	-	-	-	-
68-6845	River Road Water Control Subdistrict 1	50.42	-	-	50.42
67-6740	River Road Water District	3,784.30	-	-	3,784.30
60-6052	Santa Clara Rural Fire Protection District	3,980.67	-	-	3,980.67
67-6900	Shangri La Water District	203.77	-	-	203.77
69-6975	Siuslaw Public Library District	3,729.06	-	-	3,729.06
60-6056	Siuslaw Rural Fire Protection District	9,519.88	-	-	9,519.88
45-4097	Siuslaw School District 97J	34,155.56	-	-	34,155.56
60-6065	South Lane Co. Fire & Rescue	13,508.46	0.07	-	13,508.53
60-6064	South Lane Co. Fire Protection District	1.12	-	-	1.12
60-6012	South Lane Co. Fire & Rescue(Creswell RFPD)	0.80	-	-	0.80
45-4045	South Lane School District 45J	36,428.91	0.46	-	36,429.37
45-4019	Springfield School District 19	127,908.74	-	-	127,908.74
60-6068	Swisshome Deadwood Rural Fire Protection District	275.45	-	-	275.45
60-6075	Upper McKenzie Rural Fire Protection District	898.73	-	-	898.73
50-5043	Urban Renewal-City of Florence	1,938.59	-	-	1,938.59
50-5061	Veneta Urban Renewal Agency	2,799.97	-	-	2,799.97
65-0000	Western Lane Ambulance District	5,841.94	-	-	5,841.94
60-6080	Willakenzie Rural Fire Protection District	2,171.77	-	-	2,171.77
70-7020	Willamalane Park & Rec District	42,831.38	-	-	42,831.38
70-7021	Willamalane Park & Rec District - GAP Bond	-	-	-	-
60-6084	Zumwalt Rural Fire Protection District	1,196.20	-	-	1,196.20
Total Total Sched	uled Tax Distribution (Report Total):	1,649,008.24	1.14 1,649,009.38	192,408.44	1,841,417.82

Amount to be Distributed	Current Pay Po	\$	1.14	
	No Row River Urbar	n Renewal		
City of Cottage Grove Urba	Renewal Distribution			
Taxing District		Percent of Total		Amount Distributed
Lane County Lane County Bond	24-1789	7.7604103% 0.9488338%	\$	0.09 0.01
City of Cottage Grove	50-5010	37.6645500%		0.43
Lane Community College LCC Bond	48-4180	3.7800708% 1.5868848%		0.04 0.02
Lane ESD	05-0000	1.3628038%		0.02
South Lane School Dist. South Lane SD Bond	45-4045	29.0218586% 11.5642936%	'	0.33 0.13
South Lane RFPD	60-6065	6.3102943%		0.07
			\$	1.14
Any amount collected for the				
Has been added to the Fund	Revenue Distribution for yo	our LGP or Bank	Deposit Total	•

State Timber Sa	ales Tax Revenue	or the first quarter of fy2019	
45-4032	-	MAPLETON SD # 32	LGP
48-4180	19,199.45	LANE COMMTY COLLEGE	LGP
05-0000	5,095.49	LANE ED SERVICE DIST	LGP
75-0000	(1.92)	PORT OF SIUSLAW	ACH
	192,408.44		
65-0000	-	WESTERN LANE AMBULANCE	ACH
60-6040	-	LANE FIRE AUTHORITY	LGP
45-4090	(66.32)	BLACHLY SD # 90	LGP
60-6068	-	SWISSHOME-DEADWOOD RFP	ACH
45-4028	-	FERNRIDGE SD # 28	LGP
45-4066	167,733.27	CROW-A SD # 66	LGP
69-6925	-	FERN RIDGE LIBRARY	LGP
242-576	342.44	Lane County 4-H /Extension LO	ACH
60-6039	106.03	LAKE CREEK RFPD	LGP
24-1789		III I and County	DEV/
24-1709	-	U Lane County	REV
290-170	-	454140-241-5765010 (County Schools - annual distribution) Lane County Public Safety LO	REV
290-170	<u>-</u>	Lane County Public Safety LO Lane County Public Safety LO	REV
200 170	-	Lane County Fublic Salety LO	NEV
	-		
	192,408.44	Total Timber Sale Rev Collected	



District Fund	Account	Description	Year	Period Revenue
LANE COUNTY				
24-178	89 LANE COUNTY			
	24-1789-27101	Revenue	2019	\$126,479.88
			2018	\$12,045.63
			2017	\$7,491.36
			2016	\$6,930.23
			2015	\$794.78
			2014	\$306.96
			2013	\$29.64
			2012	\$32.73
			2011	\$27.52
			2010	\$33.17
			2009	\$5.27
			2008	\$2.19
			2007	\$34.61
			2006	\$8.84
			2002	\$21.67
			2001	\$1.11
			1995	\$13.98
	24-1789-27102	Interest Revenue	2019	\$1,478.38
	211100 21102		2018	\$1,462.89
			2017	\$1,894.51
			2016	\$2,338.16
			2015	\$373.41
			2014	\$183.25
			2013	\$20.06
			2012	\$25.49
			2012	\$24.70
			2010	\$33.47
			2009	\$5.80
			2009	\$3.60 \$2.77
			2007	\$47.32
			2006	\$12.68
			2002	\$12.00 \$41.34
			2002	\$2.19
	04.4700.07400	Defined Interest Devenue	1995	(\$4.30)
	24-1789-27103	Refund Interest Revenue	2020	(\$327.25)
			Fund Total:	\$161,874.44
24-190		5	2242	#4.400.70
	24-1900-27101	Revenue	2019	\$1,102.73
			2018	\$97.60
			2017	\$53.17
			2016	\$51.81
			2015	\$5.50
			2014	\$2.17
			2013	\$0.20
			2012	\$0.23
			2011	\$0.23
			2010	\$0.29
			2009	\$0.05
			2008	\$0.02
			2007	\$0.29
			2006	\$0.07





District	Fund	Account	Description	Year	Period Revenue
		24-1900-27101	Revenue	2002	\$0.13
				2001	\$0.01
		24-1900-27102	Interest Revenue	2019	\$12.88
				2018	\$11.83
				2017	\$13.44
				2016	\$17.49
				2015	\$2.59
				2014	\$1.30
				2013	\$0.14
				2012	\$0.18
				2011	\$0.21
				2010	\$0.29
				2009	\$0.06
				2008	\$0.03
				2007	\$0.42
				2006	\$0.09
				2002	\$0.25
				2001	\$0.03
		24-1900-27103	Refund Interest Revenue	2020	(\$2.49)
				Fund Total:	\$1,373.24
	242-57	66015 LANE COUNTY EXT SV	C LOCAL OPTION		
		242-5766015-27101	Revenue	2019	\$1,496.23
				2018	\$142.38
				2017	\$88.81
				2016	\$81.97
		242-5766015-27102	Interest Revenue	2019	\$17.47
				2018	\$17.29
				2017	\$22.41
				2016	\$27.64
		242-5766015-27103	Refund Interest Revenue	2020	(\$3.55)
				Fund Total:	\$1,890.65
	290-17	06 LANE COUNTY LOCAL OP	TION		
		290-1706-27101	Revenue	2019	\$54,861.80
				2018	\$4,890.20
				2017	\$2,248.27
				2016	\$2,076.43
				2015	\$342.76
				2014	\$131.80
				2013	\$12.61
		290-1706-27102	Interest Revenue	2019	\$641.27
				2018	\$593.92
				2017	\$568.60
				2016	\$700.54
				2015	\$161.04
				2014	\$78.69
				2013	\$8.53
		290-1706-27103	Refund Interest Revenue	2020	(\$115.65)
				Fund Total:	\$67,200.81
	36-170				
		36-1706-27101	Revenue	2014	\$25.24
				0040	ΦO F O
				2013 2012	\$2.50 \$2.85



District	Fund	Account	Description	Year	Period Revenue
		36-1706-27101	Revenue	2011	\$2.47
				2010	\$2.91
				2009	\$0.49
				2008	\$0.20
				2007	\$3.33
				2006	\$0.90
				2002	\$2.84
				2001	\$0.15
				1995	\$4.15
		36-1706-27102	Interest Revenue	2014	\$15.07
				2013	\$1.71
				2012	\$2.22
				2011	\$2.22
				2010	\$2.95
				2009	\$0.53
				2008	\$0.27
				2007	\$4.54
				2006	\$1.29
				2002	\$5.42
				2001	\$0.30
				1995	(\$1.28)
		36-1706-27103	Refund Interest Revenue	2020	(\$2.31)
				Fund Total:	\$80.96
	64-000				
		64-0000-27101	Revenue	2018	\$0.08
				2016	\$0.16
				2015	\$0.01
				Fund Total:	\$0.25
				District Total:	\$232,420.35
				Totals by Year: 2020	(\$451.25)
				2019	\$186,090.64
				2018	\$19,261.82
				2017	\$12,360.57
				2017 2016	\$12,380.57 \$12,224.43
				2016	\$12,224.43
				2016 2015	\$12,224.43 \$1,680.09
				2016 2015 2014	\$12,224.43 \$1,680.09 \$744.48
				2016 2015 2014 2013	\$12,224.43 \$1,680.09 \$744.48 \$75.39
				2016 2015 2014 2013 2012	\$12,224.43 \$1,680.09 \$744.48 \$75.39 \$63.70
				2016 2015 2014 2013 2012 2011	\$12,224.43 \$1,680.09 \$744.48 \$75.39 \$63.70 \$57.35
				2016 2015 2014 2013 2012 2011 2010	\$12,224.43 \$1,680.09 \$744.48 \$75.39 \$63.70 \$57.35 \$73.08
				2016 2015 2014 2013 2012 2011 2010 2009	\$12,224.43 \$1,680.09 \$744.48 \$75.39 \$63.70 \$57.35 \$73.08 \$12.20
				2016 2015 2014 2013 2012 2011 2010 2009 2008	\$12,224.43 \$1,680.09 \$744.48 \$75.39 \$63.70 \$57.35 \$73.08 \$12.20 \$5.48
				2016 2015 2014 2013 2012 2011 2010 2009 2008 2007	\$12,224.43 \$1,680.09 \$744.48 \$75.39 \$63.70 \$57.35 \$73.08 \$12.20 \$5.48 \$90.51
				2016 2015 2014 2013 2012 2011 2010 2009 2008	\$12,224.43 \$1,680.09 \$744.48 \$75.39 \$63.70 \$57.35 \$73.08 \$12.20 \$5.48 \$90.51 \$23.87
				2016 2015 2014 2013 2012 2011 2010 2009 2008 2007	\$12,224.43 \$1,680.09 \$744.48 \$75.39 \$63.70 \$57.35 \$73.08 \$12.20 \$5.48 \$90.51
				2016 2015 2014 2013 2012 2011 2010 2009 2008 2007 2006	\$12,224.43 \$1,680.09 \$744.48 \$75.39 \$63.70 \$57.35 \$73.08 \$12.20 \$5.48 \$90.51 \$23.87



District F	Fund	Account	Description	Year	Period Revenue
ANE COL	JNTY -	MISCELLANEOUS REVENUE			
0	01-9000) PREPAYMENTS			
		01-9000-27101-011	Prepay Suspense	2020	(\$84,583.49)
		01-9000-27101-023	Prepay Manufactured Structure	2020	\$351.75
		01-9000-27101-025	Prepay Farm Deferrals	2020	\$1,702.18
		01-9000-27101-032	Prepay Forest	2020	\$6,325.42
		01-9000-27101-033	Prepay Clerical Error	2020	\$7,584.01
				Fund Total:	(\$68,620.13)
1	1001	REFUNDS & OVER/SHORT			
		01-0000-11002	Over and Short	2020	\$19.19
		01-0000-27105	Refund	2020	(\$445,477.10)
				Fund Total:	(\$445,457.91)
2	24-0000				
		24-0000-27101	Revenue	2018	\$260.00
				2017	\$200.00
				2016	\$120.00
				2015	\$1,889.91
				2014	\$1,268.67
				2013	\$38.70
				2012	\$20.00
				2011	\$20.00
				2010	\$20.00
				2002	\$15.00
		24-2710450-46652	Warrant Recording Fee Revenue	2018	\$416.00
		2 . 2	Transant Neccianing Fee Nevertage	2017	\$320.00
				2016	\$192.00
				2015	\$98.79
				2014	\$64.00
				2013	\$61.91
				2013	\$32.00
				2011	\$32.00
		0.4.074.0.400.40050	1100D D	2010	\$32.00
		24-2710460-46652	HCSD Recording Fee Revenue	2016	\$126.00
				2015	\$66.67
				2014	\$42.00
				2013	\$40.63
				2012	\$16.00
				2011	\$16.00
				2010	\$16.00
				Fund Total:	\$5,424.28
2	24-0109		Late Effect Free	2022	# 04.400.70
		24-0109-43350-020	Late Filing Fees	2020	\$24,136.52
		24-0109-43370-040	Foreclosure Fee	2015	\$150.00
				2014	\$275.00
		24-0109-44450-020	Public Information(PTM)	2020	\$172.80
		24-0109-44450-080	Public Information(Appraisal)	2020	\$85.00
		24-0109-46684-020	AT Application Fee	2020	\$2,550.00
		24-0109-48985-040	Bank Return Item Fee	2019	\$357.85
				2018	\$0.00
				2017	\$35.00
				Fund Total:	\$27,762.17

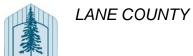


From 03-01-2020 To 03-31-2020

District	Fund	Account	Description	Year	Period Revenue
				District Total:	(\$480,891.59)
				Totals by Year: 2020	(\$487,133.72)
				2019	\$357.85
				2018	\$676.00
				2017	\$555.00
				2016	\$438.00
				2015	\$2,205.37
				2014	\$1,649.67
				2013	\$141.24
				2012	\$68.00
				2011	\$68.00
				2010	\$68.00

2002

\$15.00



District	Fund	Account	Description	Year	Period Revenue
STATE	OF OREG	ON			
	56-0000	CAFR INTEREST TIER 1			
		56-0000-27102	Interest Revenue	2019	\$8,463.02
				2018	\$7,955.51
				2017	\$10,061.21
				2016	\$12,468.61
				2015	\$1,706.96
				2014	\$816.02
				2013	\$110.22
				2012	\$132.52
				2011	\$130.11
				2010	\$178.91
				2009	\$31.67
				2008	\$14.97
				2007	\$250.76
				2006	\$68.98
				2002	\$217.32
				2001	\$11.45
				1995	(\$24.37)
				Fund Total:	\$42,593.87
	56-0001				
		56-0001-27102	Interest Revenue	2019	\$2,825.49
				2018	\$2,687.26
				2017	\$3,403.48
				2016	\$4,239.37
				2015	\$580.30
				2014	\$279.95
				2013	\$37.62
				2012	\$46.95
				2011	\$45.24
				2010	\$62.53
				2009	\$10.92
				2008	\$4.96
				2007	\$84.21
				2006	\$23.67
				2002	\$72.46
				2001	\$3.89
				1995	(\$8.23)
				Fund Total:	\$14,400.07



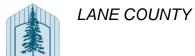
From 03-01-2020 To 03-31-2020

trict	Fund	Account	Description	Year	Period Revenue
				District Total:	\$56,993.94
				Totals by Year: 2019	\$11,288.51
				2018	\$10,642.77
				2017	\$13,464.69
				2016	\$16,707.98
				2015	\$2,287.26
				2014	\$1,095.97
				2013	\$147.84
				2012	\$179.47
				2011	\$175.35
				2010	\$241.44
				2009	\$42.59
				2008	\$19.93
				2007	\$334.97
				2006	\$92.65
				2002	\$289.78

\$15.34

(\$32.60)

2001 1995



District	Fund	Account	Description	Year	Period Revenue
CITY OF	COBUR	G			
	50-500				
		50-5005-27101	Revenue	2019	\$2,307.59
				2018	\$203.68
				2017	\$120.26
				2016	\$111.28
				2015	\$12.55
				2014	\$3.95
				2013	\$0.41
				2012	\$0.50
				2011	\$0.43
				2010	\$0.53
				2009	\$0.08
				2008	\$0.03
				2007	\$0.58
				2006	\$0.15
				2002	\$0.36
				2001	\$0.02
				1995	\$0.21
		50-5005-27102	Interest Revenue	2019	\$17.27
				2018	\$16.10
				2017	\$19.84
				2016	\$24.42
				2015	\$4.11
				2014	\$1.67
				2013	\$0.17
				2012	\$0.25
				2011	\$0.25
				2010	\$0.35
				2009	\$0.06
				2008	\$0.03
				2007	\$0.51
				2006	\$0.14
				2002	\$0.44
				2001	\$0.02
				1995	(\$0.04)
		50-5005-27103	Refund Interest Revenue	2020	(\$5.35)
				Fund Total:	\$2,842.85



From 03-01-2020 To 03-31-2020

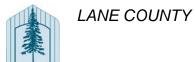
District Fund Account Description Year **Period Revenue District Total:** \$2,842.85 2020 Totals by Year: (\$5.35)2019 \$2,324.86 2018 \$219.78 2017 \$140.10 2016 \$135.70 2015 \$16.66 2014 \$5.62 2013 \$0.58 2012 \$0.75 2011 \$0.68 2010 \$0.88 \$0.14 2009 2008 \$0.06 2007 \$1.09 2006 \$0.29 2002 \$0.80

\$0.04

\$0.17

2001

1995



District	Fund	Account	Description	Year	Period Revenue
CITY OF	COTTA	GE GROVE			
	50-5010				
		50-5010-27101	Revenue	2019	\$14,255.26
				2018	\$1,355.94
				2017	\$843.07
				2016	\$785.74
				2015	\$90.16
				2014	\$35.06
				2013	\$3.37
				2012	\$3.75
				2011	\$3.25
				2010	\$3.90
				2009	\$0.61
				2008	\$0.24
				2007	\$4.03
				2006	\$1.00
				2002	\$2.25
				2001	\$0.11
				1995	\$2.14
		50-5010-27102	Interest Revenue	2019	\$106.62
				2018	\$107.15
				2017	\$139.00
				2016	\$172.53
				2015	\$29.57
				2014	\$14.79
				2013	\$1.46
				2012	\$1.87
				2011	\$1.86
				2010	\$2.51
				2009	\$0.42
				2008	\$0.20
				2007	\$3.52
				2006	\$0.92
				2002	\$2.74
				2001	\$0.15
				1995	(\$0.42)
		50-5010-27103	Refund Interest Revenue	2020	(\$36.90)
				Fund Total:	\$17,937.87



From 03-01-2020 To 03-31-2020

District Fund **Period Revenue** Account Description Year \$17,937.87 **District Total:** 2020 Totals by Year: (\$36.90) 2019 \$14,361.88 2018 \$1,463.09 2017 \$982.07 2016 \$958.27 2015 \$119.73 2014 \$49.85 2013 \$4.83 2012 \$5.62 2011 \$5.11 2010 \$6.41 2009 \$1.03 2008 \$0.44 2007 \$7.55 2006 \$1.92

2002

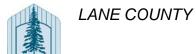
2001

1995

\$4.99

\$0.26

\$1.72



Fund Revenue Distribution For Period From 03-01-2020 To 03-31-2020

District	Fund	Account	Description	Year	Period Revenue
CITY OF	CRESW	/ELL			
	50-501	5 CITY OF CRESWELL			
		50-5015-27101	Revenue	2019	\$3,105.89
				2018	\$292.55
				2017	\$179.18
				2016	\$165.64
				2015	\$18.86
				2014	\$7.29
				2013	\$0.70
				2012	\$0.78
				2011	\$0.64
				2010	\$0.77
				2009	\$0.12
				2008	\$0.05
				2007	\$0.74
				2006	\$0.18
				2002	\$0.33
				2001	\$0.02
				1995	\$0.19
		50-5015-27102	Interest Revenue	2019	\$23.21
				2018	\$23.13
				2017	\$29.54
				2016	\$36.36
				2015	\$6.19
				2014	\$3.08
				2013	\$0.30
				2012	\$0.39
				2011	\$0.37
				2010	\$0.50
				2009	\$0.08
				2008	\$0.03
				2007	\$0.65
				2006	\$0.17
				2002	\$0.40
				2001	\$0.02
				1995	(\$0.04)
		50-5015-27103	Refund Interest Revenue	2020	(\$7.89)
				Fund Total:	\$3,890.42



From 03-01-2020 To 03-31-2020

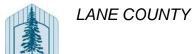
strict	Fund	Account	Description	,	Year	Period Revenue
				District 1	Total:	\$3,890.42
				Totals by Year:	2020	(\$7.89)
					2019	\$3,129.10
					2018	\$315.68
					2017	\$208.72
					2016	\$202.00
					2015	\$25.05
					2014	\$10.37
					2013	\$1.00
					2012	\$1.17
					2011	\$1.01
					2010	\$1.27
					2009	\$0.20
					2008	\$0.08
					2007	\$1.39
					2006	\$0.35
					2002	\$0.73

\$0.04

\$0.15

2001

1995



District	Fund	Account	Description	Year	Period Revenue
CITY OF	EUGEN	E			
	50-503	0 CITY OF EUGENE			
		50-5030-27101	Revenue	2019	\$371,604.44
				2018	\$35,669.98
				2017	\$21,652.68
				2016	\$20,118.80
				2015	\$2,293.79
				2014	\$878.52
				2013	\$85.65
				2012	\$94.05
				2011	\$78.96
				2010	\$98.96
				2009	\$16.14
				2008	\$6.20
				2007	\$98.24
				2006	\$27.53
				2002	\$63.27
				2001	\$3.32
				1995	\$41.10
		50-5030-27102	Interest Revenue	2019	\$2,779.07
				2018	\$2,818.61
				2017	\$3,570.23
				2016	\$4,417.28
				2015	\$751.84
				2014	\$370.00
				2013	\$36.92
				2012	\$46.84
				2011	\$45.34
				2010	\$63.74
				2009	\$11.23
				2008	\$4.97
				2007	\$85.83
				2006	\$25.28
				2002	\$77.22
				2001	\$4.14
				1995	(\$8.09)
		50-5030-27103	Refund Interest Revenue	2020	(\$951.28)
				Fund Total:	\$466,980.80



From 03-01-2020 To 03-31-2020

District Fund Account Description Year **Period Revenue District Total:** \$466,980.80 2020 (\$951.28) Totals by Year: 2019 \$374,383.51 2018 \$38,488.59 2017 \$25,222.91 2016 \$24,536.08 \$3,045.63 2015 2014 \$1,248.52 2013 \$122.57 2012 \$140.89 2011 \$124.30 2010 \$162.70 2009 \$27.37 2008 \$11.17 2007 \$184.07 2006 \$52.81

2002

2001

1995

\$140.49

\$7.46

\$33.01



Fund Revenue Distribution For Period From 03-01-2020 To 03-31-2020

District	Fund	Account	Description	Year	Period Revenue
CITY OF	FLORE	NCE			
	50-503	5 CITY OF FLORENCE			
		50-5035-27101	Revenue	2019	\$8,298.00
				2018	\$789.87
				2017	\$495.64
				2016	\$462.70
				2015	\$53.48
				2014	\$21.96
				2013	\$2.24
				2012	\$2.17
				2011	\$1.85
				2010	\$2.54
				2009	\$0.40
				2008	\$0.16
				2007	\$2.61
				2006	\$0.67
				2002	\$1.61
				2001	\$0.08
				1995	\$1.37
		50-5035-27102	Interest Revenue	2019	\$62.07
				2018	\$62.37
				2017	\$81.73
				2016	\$101.60
				2015	\$17.54
				2014	\$9.26
				2013	\$0.97
				2012	\$1.09
				2011	\$1.07
				2010	\$1.65
				2009	\$0.28
				2008	\$0.14
				2007	\$2.29
				2006	\$0.62
				2002	\$1.96
				2001	\$0.11
				1995	(\$0.27)
		50-5035-27103	Refund Interest Revenue	2020	(\$21.74)
				Fund Total:	\$10,460.09



From 03-01-2020 To 03-31-2020

Distric	t Total:	\$10,460.09
Totals by Year:		
	2020	(\$21.74)
	2019	\$8,360.07
	2018	\$852.24
	2017	\$577.37
	2016	\$564.30
	2015	\$71.02
	2014	\$31.22
	2013	\$3.21
	2012	\$3.26
	2011	\$2.92
	2010	\$4.19
	2009	\$0.68
	2008	\$0.30
	2007	\$4.90
	2006	\$1.29
	2002	\$3.57

\$0.19

\$1.10

2001

1995



LANE COUNTY

Fund Revenue Distribution For Period

District	Fund	Account	Description	Year	Period Revenue
CITY OF	JUNCTI	ON CITY			
	50-5040				
		50-5040-27101	Revenue	2019	\$8,363.45
				2018	\$771.45
				2017	\$467.17
				2016	\$429.42
				2015	\$48.99
				2014	\$18.76
				2013	\$1.81
				2012	\$1.99
				2011	\$1.65
				2010	\$1.97
				2009	\$0.30
				2008	\$0.12
				2007	\$1.84
				2006	\$0.47
				2002	\$1.15
				2001	\$0.06
				1995	\$0.90
		50-5040-27102	Interest Revenue	2019	\$62.53
				2018	\$60.95
				2017	\$77.02
				2016	\$94.28
				2015	\$16.07
				2014	\$7.90
				2013	\$0.78
				2012	\$1.00
				2011	\$0.94
				2010	\$1.27
				2009	\$0.21
				2008	\$0.10
				2007	\$1.62
				2006	\$0.43
				2002	\$1.41
				2001	\$0.08
				1995	(\$0.18)
		50-5040-27103	Refund Interest Revenue	2020	(\$20.73)
				Fund Total:	\$10,417.18



Run: 4/2/2020 10:04:05 AM

Fund Revenue Distribution For Period

From 03-01-2020 To 03-31-2020

strict	Fund	Account	Description	Yea	ear	Period Revenue
				District Tot	tal:	\$10,417.18
				Totals by Year: 202	20	(\$20.73)
				201	19	\$8,425.98
				201	18	\$832.40
				201	17	\$544.19
				201	16	\$523.70
				201	15	\$65.06
				201	14	\$26.66
				201	13	\$2.59
				201	12	\$2.99
				201	11	\$2.59
				201	10	\$3.24
				200	009	\$0.51
				200	800	\$0.22
				200	07	\$3.46
				200	006	\$0.90
				200	02	\$2.56

2001

1995

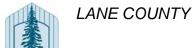
\$0.14

\$0.72

Page 2



District Fun	nd Account	Description	Year	Period Revenue
CITY OF LOV	VELL			
50-5	5045 CITY OF LOWELL			
	50-5045-27101	Revenue	2019	\$440.06
			2018	\$41.74
			2017	\$26.14
			2016	\$24.39
			2015	\$2.80
			2014	\$1.09
			2013	\$0.10
			2012	\$0.11
			2011	\$0.10
			2010	\$0.11
			2009	\$0.01
			2007	\$0.11
			2006	\$0.03
			2002	\$0.06
			1995	\$0.05
	50-5045-27102	Interest Revenue	2019	\$3.30
			2018	\$3.29
			2017	\$4.30
			2016	\$5.35
			2015	\$0.92
			2014	\$0.46
			2013	\$0.05
			2012	\$0.06
			2011	\$0.05
			2010	\$0.08
			2009	\$0.01
			2007	\$0.10
			2006	\$0.03
			2002	\$0.08
	50 5045 07400	Defend leterant December	1995	(\$0.01)
	50-5045-27103	Refund Interest Revenue	2020	(\$1.15)
			Fund Total:	\$553.82
			District Total:	\$553.82
			Totals by Year: 2020	(\$1.15)
			2019	\$443.36
			2018	\$45.03
			2017	\$30.44
			2016	\$29.74
			2015	\$3.72
			2014	\$1.55
			2013	\$0.15
			2012	\$0.17
			2011	\$0.15
			2010	\$0.19
			2009	\$0.02
			2007	\$0.21
			2006	\$0.06
			2002	\$0.14
			1995	\$0.04



District	Fund	Account	Description	Year	Period Revenue
CITY OF	OAKRII	DGE			
	50-505	0 CITY OF OAKRIDGE			
		50-5050-27101	Revenue	2019	\$3,233.44
				2018	\$304.36
				2017	\$190.23
				2016	\$176.50
				2015	\$20.27
				2014	\$8.49
				2013	\$0.81
				2012	\$0.92
				2011	\$0.79
				2010	\$0.96
				2009	\$0.15
				2008	\$0.06
				2007	\$0.97
				2006	\$0.25
				2002	\$0.65
				2001	\$0.03
				1995	\$0.59
		50-5050-27102	Interest Revenue	2019	\$24.20
				2018	\$24.06
				2017	\$31.37
				2016	\$38.77
				2015	\$6.66
				2014	\$3.56
				2013	\$0.36
				2012	\$0.47
				2011	\$0.46
				2010	\$0.63
				2009	\$0.11
				2008	\$0.05
				2007	\$0.84
				2006	\$0.23
				2002	\$0.80
				2001	\$0.04
				1995	(\$0.12)
		50-5050-27103	Refund Interest Revenue	2020	(\$8.38)
				Fund Total:	\$4,063.58



From 03-01-2020 To 03-31-2020

strict	Fund	Account	Description		Year	Period Revenue
				District	Total:	\$4,063.58
				Totals by Year:	2020	(\$8.38)
					2019	\$3,257.64
					2018	\$328.42
					2017	\$221.60
					2016	\$215.27
					2015	\$26.93
					2014	\$12.05
					2013	\$1.17
					2012	\$1.39
					2011	\$1.25
					2010	\$1.59
					2009	\$0.26
					2008	\$0.11
					2007	\$1.81
					2006	\$0.48
					2002	\$1.45

\$0.07

\$0.47

2001

1995



District	Fund	Account	Description	Year	Period Revenue
CITY OF	SPRING	GFIELD			
	50-505	CITY OF SPRINGFIELD			
		50-5055-27101	Revenue	2019	\$101,772.46
				2018	\$9,092.68
				2017	\$5,579.42
				2016	\$5,275.40
				2015	\$602.38
				2014	\$250.37
				2013	\$23.94
				2012	\$26.37
				2011	\$22.12
				2010	\$26.60
				2009	\$4.27
				2008	\$1.77
				2007	\$24.34
				2006	\$6.05
				2002	\$12.20
				2001	\$0.63
				1995	\$8.68
		50-5055-27102	Interest Revenue	2019	\$761.09
				2018	\$718.53
				2017	\$920.03
				2016	\$1,158.36
				2015	\$197.48
				2014	\$105.49
				2013	\$10.37
				2012	\$13.14
				2011	\$12.70
				2010	\$17.19
				2009	\$3.00
				2008	\$1.34
				2007	\$21.28
				2006	\$5.55
				2002	\$14.89
				2001	\$0.80
				1995	(\$1.71)
		50-5055-27103	Refund Interest Revenue	2020	(\$250.44)
				Fund Total:	\$126,438.77



From 03-01-2020 To 03-31-2020

District Total: Totals by Year: 2020 2019 2018 2017 2016 2015	Period Revenue
2019 2018 2017 2016	\$126,438.77
2018 2017 2016	(\$250.44)
2017 2016	\$102,533.55
2016	\$9,811.21
	\$6,499.45
2015	\$6,433.76
2013	\$799.86
2014	\$355.86
2013	\$34.31
2012	\$39.51
2011	\$34.82
2010	\$43.79
2009	\$7.27
2008	\$3.11
2007	\$45.62
2006	\$11.60

2002

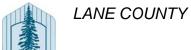
2001

1995

\$27.09

\$1.43

\$6.97



District	Fund	Account	Description	Year	Period Revenue
CITY OF	VENET	A			
	50-506	0 CITY OF VENETA			
		50-5060-27101	Revenue	2019	\$4,869.80
				2018	\$463.62
				2017	\$293.37
				2016	\$266.18
				2015	\$30.56
				2014	\$11.75
				2013	\$1.12
				2012	\$1.31
				2011	\$1.11
				2010	\$1.33
				2009	\$0.19
				2008	\$0.08
				2007	\$1.22
				2006	\$0.29
				2002	\$0.55
				2001	\$0.03
				1995	\$0.50
		50-5060-27102	Interest Revenue	2019	\$36.41
				2018	\$36.65
				2017	\$48.37
				2016	\$58.44
				2015	\$10.03
				2014	\$4.95
				2013	\$0.49
				2012	\$0.65
				2011	\$0.64
				2010	\$0.86
				2009	\$0.14
				2008	\$0.06
				2007	\$1.06
				2006	\$0.27
				2002	\$0.67
				2001	\$0.04
				1995	(\$0.10)
		50-5060-27103	Refund Interest Revenue	2020	(\$12.71)
				Fund Total:	\$6,129.93



From 03-01-2020 To 03-31-2020

od Revenue
\$6,129.93
(\$12.71)
\$4,906.21
\$500.27
\$341.74
\$324.62
\$40.59
\$16.70
\$1.61
\$1.96
\$1.75
\$2.19
\$0.33
\$0.14
\$2.28
\$0.56
\$1.22

\$0.07

\$0.40

2001

1995



Run: 4/2/2020 10:04:05 AM

LANE COUNTY

Fund Revenue Distribution For Period

District	Fund	Account	Description		Year	Period Revenue
CITY OF	WESTFI	R				_
	50-5065					
		50-5065-27101	Revenue		2019	\$389.06
					2018	\$36.82
					2017	\$23.28
					2016	\$22.59
					2015	\$2.60
					2014	\$0.98
					2013	\$0.08 \$0.10
					2012 2011	\$0.10 \$0.09
					2011	\$0.10
					2009	\$0.10
					2009	\$0.10
					2007	\$0.03
					2002	\$0.07
					1995	\$0.05
		50-5065-27102	Interest Revenue		2019	\$2.90
		30 3003 27 102	interest revenue		2018	\$2.90
					2017	\$3.87
					2016	\$4.96
					2015	\$0.87
					2014	\$0.41
					2013	\$0.05
					2012	\$0.05
					2011	\$0.05
					2010	\$0.07
					2009	\$0.01
					2007	\$0.10
					2006	\$0.03
					2002	\$0.09
					1995	(\$0.01)
		50-5065-27103	Refund Interest Revenue		2020	(\$1.02)
				Fund	d Total:	\$491.29
				Distric	t Total:	\$491.29
				Totals by Year:	2020	(\$1.02)
					2019	\$391.96
					2018	\$39.72
					2017	\$27.15
					2016	\$27.55
					2015	\$3.47
					2014	\$1.39
					2013	\$0.13
					2012	\$0.15
					2011	\$0.14
					2010	\$0.17
					2009	\$0.02
					2007	\$0.20
					2006	\$0.06
					2002	\$0.16
					1995	\$0.04



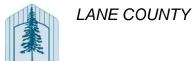
District Fund Account	Description	Year	Period Revenue
EUG TAX 13			_
50-5036 EUG TAX 13			
50-5036-27101	Revenue	1995	\$0.02
		Fund Total:	\$0.02
		District Total:	\$0.02
		Totals by Year: 1995	\$0.02



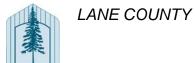
LANE COUNTY

Fund Revenue Distribution For Period

District Fund	Account	Description	Year	Period Revenue
EUGENE 10				_
50-503	7 EUGENE 10 - GENERAL FUND			
	50-5037-27101	Revenue	1995	\$0.01
			Fund Total:	\$0.01
			District Total:	\$0.01
			Totals by Year: 1995	\$0.01



District Fund Account	Description	Year	Period Revenue
EUGENE TD93-06			_
50-5038 EUGENE TD93-06			
50-5038-27101	Revenue	1995	\$0.04
50-5038-27102	Interest Revenue	1995	(\$0.01)
		Fund Total:	\$0.03
		District Total:	\$0.03
		Totals by Year: 1995	\$0.03



District Fund	Account	Description		Year	Period Revenue
BAILEY SPENCE	R RURAL FIRE PROTECTION DIS				_
60-6004	BAILEY SPENCER RFPD				
	60-6004-27101	Revenue		2019	\$422.57
				2018	\$40.39
				2017	\$24.96
				2016	\$22.86
				2015	\$2.57
				2014	\$1.01
				2013	\$0.08
				2012	\$0.10
				2011 2010	\$0.09 \$0.10
				2009	\$0.01
				2009	\$0.11
				2006	\$0.03
				2002	\$0.07
				1995	\$0.05
	60-6004-27102	Interest Revenue		2019	\$3.20
				2018	\$3.22
				2017	\$4.13
				2016	\$5.02
				2015	\$0.85
				2014	\$0.42
				2013	\$0.05
				2012	\$0.05
				2011	\$0.05
				2010	\$0.08
				2009	\$0.01
				2007	\$0.10
				2006	\$0.03
				2002	\$0.09
				1995	(\$0.01)
	60-6004-27103	Refund Interest Revenue		2020	(\$1.09)
			Fund	d Total:	\$531.20
			Distric	t Total:	\$531.20
			Totals by Year:	2020	(\$1.09)
				2019	\$425.77
				2018	\$43.61
				2017	\$29.09
				2016	\$27.88
				2015	\$3.42
				2014	\$1.43
				2013	\$0.13
				2012	\$0.15
				2011	\$0.14
				2010	\$0.18
				2009	\$0.02
				2007	\$0.21
				2006	\$0.06
				2002	\$0.16
				1995	\$0.04
				1000	ψ0.04

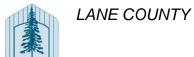


Run: 4/2/2020 10:04:05 AM

District	Fund	Account	Description	Year	Period Revenue
COBURG	G RURAL	FIRE PROTECTION DISTRICT			•
	60-6008	COBURG RFPD			
		60-6008-27101	Revenue	2019	\$1,995.63
				2018	\$182.62
				2017	\$94.67
				2016	\$87.23
				2015	\$9.96
				2014	\$3.74
				2013	\$0.35
				2012	\$0.42
				2011	\$0.34
				2010	\$0.42
				2009	\$0.07
				2008	\$0.03
				2007	\$0.44
				2006	\$0.11
				2002	\$0.27
				2001	\$0.01
				1995	\$0.18
		60-6008-27102	Interest Revenue	2019	\$14.93
				2018	\$14.41
				2017	\$15.60
				2016	\$19.15
				2015	\$3.27
				2014	\$1.56
				2013	\$0.15
				2012	\$0.20
				2011	\$0.19
				2010	\$0.27
				2009	\$0.05
				2008	\$0.02
				2007	\$0.39
				2006	\$0.11
				2002	\$0.33
				2001	\$0.02
				1995	(\$0.04)
		60-6008-27103	Refund Interest Revenue	2020	(\$4.45)
				Fund Total:	\$2,442.65
	62-6008		_		
		62-6008-27101	Revenue	2017	\$12.04
				2016	\$9.90
				2015	\$1.13
				2014	\$0.54
				2013	\$0.06
				2012	\$0.07
				2011	\$0.06
				2010	\$0.09
				2009	\$0.01
				2007	\$0.10
				2006	\$0.03
				1995	\$0.02
		62-6008-27102	Interest Revenue	2017	\$1.99
				2016	\$2.23



District	Fund	Account	Description	Year	Period Revenue
		62-6008-27102	Interest Revenue	2015	\$0.37
				2014	\$0.23
				2013	\$0.02
				2012	\$0.04
				2011	\$0.04
				2010	\$0.05
				2009	\$0.01
				2007	\$0.09
				2006	\$0.03
		62-6008-27103	Refund Interest Revenue	2020	(\$0.35)
				Fund Total:	\$28.80
				District Total:	\$2,471.45
				Totals by Year: 2020	(\$4.80)
				2019	\$2,010.56
				2018	\$197.03
				2017	\$124.30
				2016	\$118.51
				2015	\$14.73
				2014	\$6.07
				2013	\$0.58
				2012	\$0.73
				2011	\$0.63
				2010	\$0.83
				2009	\$0.14
				2008	\$0.05
				2007	\$1.02
				2006	\$0.28
				2002	\$0.60
				2001	\$0.03
				1995	\$0.16



District Fund	Account Account	Description	Year	Period Revenue
CRESWELL R	URAL FIRE PROTECTION DISTR	ICT		
60-60	012 CRESWELL RFPD			
	60-6012-27101	Revenue	2002	\$0.31
			2001	\$0.02
			1995	\$0.10
	60-6012-27102	Interest Revenue	2002	\$0.37
			2001	\$0.02
			1995	(\$0.02)
			Fund Total:	\$0.80
			District Total:	\$0.80
			Totals by Year: 2002	\$0.68
			2001	\$0.04
			1995	\$0.08



District	Fund	Account	Description	Year	Period Revenue
DEXTER	RURAL	FIRE PROTECTION DISTRICT			
	60-602	DEXTER RFPD			
		60-6020-27101	Revenue	2019	\$1,064.61
				2018	\$101.05
				2017	\$64.20
				2016	\$59.09
				2015	\$6.78
				2014	\$2.61
				2013	\$0.24
				2012	\$0.27
				2011	\$0.30
				2010	\$0.36
				2009	\$0.06
				2008	\$0.03
				2007	\$0.37
				2006	\$0.07
				2002	\$0.14
				2001	\$0.01
				1995	\$0.07
		60-6020-27102	Interest Revenue	2019	\$7.96
				2018	\$8.00
				2017	\$10.56
				2016	\$12.93
				2015	\$2.23
				2014	\$1.11
				2013	\$0.10
				2012	\$0.14
				2011	\$0.17
				2010	\$0.23
				2009	\$0.04
				2008	\$0.02
				2007	\$0.33
				2006	\$0.06
				2002	\$0.17
				2001	\$0.01
				1995	(\$0.01)
		60-6020-27103	Refund Interest Revenue	2020	(\$2.79)
				Fund Total:	\$1,341.52



From 03-01-2020 To 03-31-2020

District	Fund	Account	Description	Year	r Period Revenue
				District Tota	al: \$1,341.52
				Totals by Year: 2020	0 (\$2.79)
				2019	9 \$1,072.57
				2018	8 \$109.05
				2017	7 \$74.76
				2016	6 \$72.02
				2015	5 \$9.01
				2014	4 \$3.72
				2013	3 \$0.34
				2012	2 \$0.41
				2011	1 \$0.47
				2010	0 \$0.59
				2009	9 \$0.10
				2008	8 \$0.05
				2007	7 \$0.70
				2006	6 \$0.13
				2002	2 \$0.31

\$0.02

\$0.06

2001



District F	Fund Account	Description	Year	Period Revenue
EUGENE F	RURAL FIRE PROTECTION DISTRIC	T1		
E	60-6028 EUGENE RFPD 1			
	60-6028-27101	Revenue	2019	\$1,156.52
			2018	\$110.69
			2017	\$68.40
			2016	\$63.51
			2015	\$7.27
			2014	\$2.74
			2013	\$0.22
			2012	\$0.23
			2011	\$0.17
			2010	\$0.21
			2009	\$0.04
			2008	\$0.02
			2007	\$0.32
			2006	\$0.08
			2002	\$0.19
			2001	\$0.01
			1995	\$0.09
	60-6028-27102	Interest Revenue	2019	\$8.61
			2018	\$8.73
			2017	\$11.28
			2016	\$13.95
			2015	\$2.40
			2014	\$1.17
			2013	\$0.10
			2012	\$0.11
			2011	\$0.10
			2010	\$0.13
			2009	\$0.02
			2007	\$0.27
			2006	\$0.07
			2002	\$0.23
			2001	\$0.01
			1995	(\$0.02)
	60-6028-27103	Refund Interest Revenue	2020	(\$3.00)
			Fund Total:	\$1,454.87



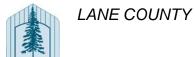
From 03-01-2020 To 03-31-2020

strict	Fund	Account	Description	Ye	ear	Period Revenue
				District To	otal:	\$1,454.87
				Totals by Year: 20	020	(\$3.00)
				20	019	\$1,165.13
				20	018	\$119.42
				20	017	\$79.68
				20	016	\$77.46
				20	015	\$9.67
				20	014	\$3.91
				20	013	\$0.32
				20	012	\$0.34
				20	011	\$0.27
				20	010	\$0.34
				20	009	\$0.06
				20	800	\$0.02
				20	007	\$0.59
				20	006	\$0.15
				20	002	\$0.42

\$0.02

\$0.07

2001



District	Fund	Account	Description	Year	Period Revenue
GOSHE	N RURAL	FIRE PROTECTION DISTRICT			
	60-6032	2 GOSHEN RFPD			
		60-6032-27101	Revenue	2019	\$2,021.69
				2018	\$192.78
				2017	\$120.95
				2016	\$113.58
				2015	\$12.96
				2014	\$5.01
				2013	\$0.50
				2012	\$0.54
				2011	\$0.35
				2010	\$0.41
				2009	\$0.07
				2008	\$0.03
				2007	\$0.44
				2006	\$0.11
				2002	\$0.27
				2001	\$0.01
				1995	\$0.22
		60-6032-27102	Interest Revenue	2019	\$15.12
				2018	\$15.24
				2017	\$19.97
				2016	\$24.97
				2015	\$4.23
				2014	\$2.10
				2013	\$0.21
				2012	\$0.26
				2011	\$0.19
				2010	\$0.27
				2009	\$0.05
				2008	\$0.02
				2007	\$0.39
				2006	\$0.10
				2002	\$0.33
				2001	\$0.02
				1995	(\$0.04)
		60-6032-27103	Refund Interest Revenue	2020	(\$5.27)
				Fund Total:	\$2,548.08



From 03-01-2020 To 03-31-2020

District Fund Account Description Year **Period Revenue District Total:** \$2,548.08 2020 Totals by Year: (\$5.27) 2019 \$2,036.81 2018 \$208.02 2017 \$140.92 2016 \$138.55 2015 \$17.19 2014 \$7.11 2013 \$0.71 2012 \$0.80 2011 \$0.54 2010 \$0.68 2009 \$0.12 2008 \$0.05 2007 \$0.83 2006 \$0.21 2002 \$0.60

\$0.03

\$0.18

2001





District	Fund	Account	Description		Year	Period Revenue
HAZELD	ELL RU	RAL FIRE PROTECTION DISTRICT				_
	60-6034	HAZELDELL RFPD				
		1	Revenue		2019	\$473.65
					2018	\$45.26
					2017	\$28.43
					2016	\$26.30
					2015	\$3.00
					2014	\$0.79
					2013	\$0.11
					2012	\$0.12
					2011	\$0.11
					2010	\$0.12
					2009	\$0.02
					2008 2007	\$0.01 \$0.13
					2007	\$0.13
		60-6034-27102	Interest Revenue		2000	\$3.55
		00-0034-27 102	interest ivevenue		2018	\$3.59
					2017	\$4.68
					2016	\$5.79
					2015	\$0.97
					2014	\$0.32
					2013	\$0.05
					2012	\$0.06
					2011	\$0.06
					2010	\$0.09
					2009	\$0.01
					2007	\$0.11
					2006	\$0.03
		60-6034-27103	Refund Interest Revenue		2020	(\$1.20)
				Fund	d Total:	\$596.19
				Distric	t Total:	\$596.19
				Totals by Year:	2020	(\$1.20)
					2019	\$477.20
					2018	\$48.85
					2017	\$33.11
					2016	\$32.09
					2015	\$3.97
					2014	\$1.11
					2013	\$0.16
					2012	\$0.18
					2011	\$0.17
					2010	\$0.21
					2009	\$0.03
					2008	\$0.01
					2007	\$0.24
					2006	\$0.06
						ψ0.00



District Fund	Account	Description	Year	Period Revenue
JUNCTION CITY	RURAL FIRE PROTECTION DIST			
60-603	6 JUNCTION CITY RFPD			
	60-6036-27101	Revenue	2019	\$4,063.42
			2018	\$378.68
			2017	\$233.07
			2016	\$214.55
			2015	\$24.82
			2014	\$11.81
			2013	\$1.15
			2012	\$1.30
			2011	\$0.75
			2010	\$0.89
			2009	\$0.14
			2008	\$0.06
			2007	\$1.06
			2006	\$0.26
			2002	\$0.41
			2001	\$0.01
			1995	\$0.18
	60-6036-27102	Interest Revenue	2019	\$30.38
			2018	\$29.90
			2017	\$38.44
			2016	\$47.11
			2015	\$8.13
			2014	\$4.96
			2013	\$0.50
			2012	\$0.65
			2011	\$0.43
			2010	\$0.58
			2009	\$0.11
			2008	\$0.06
			2007	\$0.92
			2006	\$0.24
			2002	\$0.50
			2001	\$0.01
			1995	(\$0.04)
	60-6036-27103	Refund Interest Revenue	2020	(\$10.47)
			Fund Total:	\$5,084.97



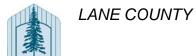
From 03-01-2020 To 03-31-2020

District Total:	\$5,084.97
	(\$10.47)
2019	\$4,093.80
2018	\$408.58
2017	\$271.51
2016	\$261.66
2015	\$32.95
2014	\$16.77
2013	\$1.65
2012	\$1.95
2011	\$1.18
2010	\$1.47
2009	\$0.25
2008	\$0.12
2007	\$1.98
2006	\$0.50
2002	\$0.91
	2019 2018 2017 2016 2015 2014 2013 2012 2011 2010 2009 2008 2007 2006

\$0.02

\$0.14

2001



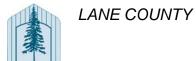
District	Fund	Account	Description		Year	Period Revenue
LAKE CR		JRAL FIRE PROTECTION DIST				
	60-6039		_			
		60-6039-27101	Revenue		2019	\$355.79
					2018	\$33.58
					2017	\$21.58
					2016	\$20.43
					2015	\$2.36
					2014	\$0.91
					2013	\$0.07
					2012 2011	\$0.10 \$0.08
					2011	\$0.08 \$0.10
					2009	\$0.10 \$0.01
					2009	\$0.01 \$0.10
					2007	\$0.03
					2002	\$0.06
					1995	\$0.06
		60-6039-27102	Interest Revenue		2019	\$2.64
		00-0039-27 102	interest Neveride		2019	\$2.65
					2017	\$3.58
					2016	\$4.48
					2015	\$0.78
					2014	\$0.75
					2013	\$0.03
					2012	\$0.05
					2011	\$0.04
					2010	\$0.07
					2009	\$0.01
					2007	\$0.09
					2006	\$0.02
					2002	\$0.08
					1995	(\$0.01)
		60-6039-27103	Refund Interest Revenue		2020	(\$0.94)
				Fund	l Total:	\$449.20
				District	Total:	\$449.20
				Totals by Year:	2020	(\$0.94)
					2019	\$358.43
					2018	\$36.23
					2017	\$25.16
					2016	\$24.91
					2015	\$3.14
					2014	\$1.28
					2013	\$0.10
					2012	\$0.15
					2011	\$0.12
					2010	\$0.17
					2009	\$0.02
					2009	\$0.02 \$0.19
					2006	\$0.05
					2002	\$0.14
					1995	\$0.05



District	Fund	Account	Description	Year	Period Revenue
LANE FIR	E AUTH	IORITY			
(60-6030	LANE COUNTY FIRE DISTRICT #1			
		60-6030-27101	Revenue	2016	\$440.34
				2015	\$50.31
				2014	\$19.52
				2013	\$1.86
				2012	\$2.04
				2011	\$1.75
				2010	\$2.09
				2009	\$0.32
				2008 2007	\$0.13 \$2.16
				2007	\$0.55
				2002	\$1.29
				2002	\$0.06
				1995	\$1.03
		60-6030-27102	Interest Revenue	2016	\$96.69
		00 0000 2 2		2015	\$16.50
				2014	\$8.21
				2013	\$0.81
				2012	\$1.02
				2011	\$1.01
				2010	\$1.35
				2009	\$0.23
				2008	\$0.10
				2007	\$1.88
				2006	\$0.50
				2002	\$1.57
				2001	\$0.08
				1995	(\$0.20)
		60-6030-27103	Refund Interest Revenue	2020	(\$1.78)
				Fund Total:	\$651.42
(60-6040				
		60-6040-27101	Revenue	2019	\$13,979.00
				2018	\$1,335.97
				2017	\$837.74
				2016	\$326.09
				2015	\$36.94
				2014	\$13.28
				2013	\$1.28 \$1.40
				2012 2011	\$1.40 \$1.18
				2010	\$1.18 \$1.45
				2009	\$0.23
				2008	\$0.09
				2007	\$1.52
				2006	\$0.39
				2002	\$0.97
				2001	\$0.05
				1995	\$0.74
		60-6040-27102	Interest Revenue	2019	\$104.52
				2018	\$105.59
				2017	\$138.16



District	Fund	Account	Description	Year	Period Revenue
		60-6040-27102	Interest Revenue	2016	\$71.57
				2015	\$12.12
				2014	\$5.61
				2013	\$0.58
				2012	\$0.70
				2011	\$0.67
				2010	\$0.94
				2009	\$0.16
				2008	\$0.08
				2007	\$1.33
				2006	\$0.35
				2002	\$1.18
				2001	\$0.06
				1995	(\$0.15)
		60-6040-27103	Refund Interest Revenue	2020	(\$34.55)
				Fund Total:	\$16,947.24
				District Total:	\$17,598.66
				Totals by Year: 2020	(\$36.33)
				2019	\$14,083.52
				2018	\$1,441.56
				2017	\$975.90
				2016	\$934.69
				2015	\$115.87
				2014	\$46.62
				2013	\$4.53
				2012	\$5.16
				2011	\$4.61
				2010	\$5.83
				2009	\$0.94
				2008	\$0.40
				2007	\$6.89
				2007	\$1.79
				2002	\$5.01
				2002	\$0.25
				1995	\$1.42



District	Fund	Account	Description	Year	Period Revenue
LORANE	E RURAL	FIRE PROTECTION DISTRICT			
	60-604	2 LORANE RFPD			
		60-6042-27101	Revenue	2019	\$318.02
				2018	\$30.86
				2017	\$19.28
				2016	\$20.35
				2015	\$2.35
				2014	\$0.95
				2013	\$0.08
				2012	\$0.10
				2011	\$0.09
				2010	\$0.11
				2009	\$0.01
				2008	\$0.01
				2007	\$0.15
				2006	\$0.04
				2002	\$0.11
				1995	\$0.07
		60-6042-27102	Interest Revenue	2019	\$2.37
				2018	\$2.41
				2017	\$3.20
				2016	\$4.46
				2015	\$0.77
				2014	\$0.40
				2013	\$0.05
				2012	\$0.05
				2011	\$0.05
				2010	\$0.08
				2009	\$0.01
				2007	\$0.14
				2006	\$0.04
				2002	\$0.14
				2001	\$0.01
				1995	(\$0.01)
		60-6042-27103	Refund Interest Revenue	2020	(\$0.84)
				Fund Total:	\$405.91



From 03-01-2020 To 03-31-2020

District Total: \$405.91	District	Fund	Account	Description	Year	Period Revenue
2019 \$320.39 2018 \$33.27 2017 \$22.48 2016 \$24.81 2015 \$3.12 2014 \$1.35 2013 \$0.13 2012 \$0.15 2011 \$0.14 2010 \$0.19 2009 \$0.02 2008 \$0.01 2007 \$0.29 2008 \$0.08				District *	Total:	\$405.91
2018 \$33.27 2017 \$22.48 2016 \$24.81 2015 \$3.12 2014 \$1.35 2013 \$0.13 2012 \$0.15 2011 \$0.14 2010 \$0.19 2009 \$0.02 2008 \$0.01 2007 \$0.29 2006 \$0.08				Totals by Year:	2020	(\$0.84)
2017 \$22.48 2016 \$24.81 2015 \$3.12 2014 \$1.35 2013 \$0.13 2012 \$0.15 2011 \$0.14 2010 \$0.19 2009 \$0.02 2008 \$0.01 2007 \$0.29 2006 \$0.08					2019	\$320.39
2016 \$24.81 2015 \$3.12 2014 \$1.35 2013 \$0.13 2012 \$0.15 2011 \$0.14 2010 \$0.19 2009 \$0.02 2008 \$0.01 2007 \$0.29 2006 \$0.08					2018	\$33.27
2015 \$3.12 2014 \$1.35 2013 \$0.13 2012 \$0.15 2011 \$0.14 2010 \$0.19 2009 \$0.02 2008 \$0.01 2007 \$0.29 2006 \$0.08					2017	\$22.48
2014 \$1.35 2013 \$0.13 2012 \$0.15 2011 \$0.14 2010 \$0.19 2009 \$0.02 2008 \$0.01 2007 \$0.29 2006 \$0.08					2016	\$24.81
2013 \$0.13 2012 \$0.15 2011 \$0.14 2010 \$0.19 2009 \$0.02 2008 \$0.01 2007 \$0.29 2006 \$0.08					2015	\$3.12
2012 \$0.15 2011 \$0.14 2010 \$0.19 2009 \$0.02 2008 \$0.01 2007 \$0.29 2006 \$0.08					2014	\$1.35
2011 \$0.14 2010 \$0.19 2009 \$0.02 2008 \$0.01 2007 \$0.29 2006 \$0.08					2013	\$0.13
2010 \$0.19 2009 \$0.02 2008 \$0.01 2007 \$0.29 2006 \$0.08					2012	\$0.15
2009 \$0.02 2008 \$0.01 2007 \$0.29 2006 \$0.08					2011	\$0.14
2008 \$0.01 2007 \$0.29 2006 \$0.08					2010	\$0.19
2007 \$0.29 2006 \$0.08					2009	\$0.02
2006 \$0.08					2008	\$0.01
					2007	\$0.29
2002 \$0.25					2006	\$0.08
					2002	\$0.25

\$0.01

\$0.06

2001



District	Fund	Account	Description	Year	Period Revenue
LOWELL	L RURAL	FIRE PROTECTION DISTRICT			
	60-604	4 LOWELL RFPD			
		60-6044-27101	Revenue	2019	\$1,461.66
				2018	\$138.14
				2017	\$86.40
				2016	\$79.34
				2015	\$9.01
				2014	\$3.45
				2013	\$0.35
				2012	\$0.39
				2011	\$0.32
				2010	\$0.41
				2009	\$0.07
				2008	\$0.03
				2007	\$0.46
				2006	\$0.12
				2002	\$0.31
				2001	\$0.02
				1995	\$0.17
		60-6044-27102	Interest Revenue	2019	\$10.94
				2018	\$10.91
				2017	\$14.24
				2016	\$17.41
				2015	\$2.95
				2014	\$1.44
				2013	\$0.14
				2012	\$0.19
				2011	\$0.18
				2010	\$0.27
				2009	\$0.05
				2008	\$0.03
				2007	\$0.40
				2006	\$0.11
				2002	\$0.37
				2001	\$0.02
				1995	(\$0.03)
		60-6044-27103	Refund Interest Revenue	2020	(\$3.77)
				Fund Total:	\$1,836.50



From 03-01-2020 To 03-31-2020

trict Fun	d Account	Description	Year	Period Revenue
			District Total:	\$1,836.50
			Totals by Year: 2020	(\$3.77)
			2019	\$1,472.60
			2018	\$149.05
			2017	\$100.64
			2016	\$96.75
			2015	\$11.96
			2014	\$4.89
			2013	\$0.49
			2012	\$0.58
			2011	\$0.50
			2010	\$0.68
			2009	\$0.12
			2008	\$0.06
			2007	\$0.86
			2006	\$0.23
			2002	\$0.68

\$0.04

\$0.14

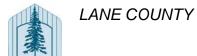
2001



LANE COUNTY

Fund Revenue Distribution For Period

District	Fund	Account	Description		Year	Period Revenue
MAPLET	ON FIRE	DEPARTMENT				
	60-6060	MAPLETON FIRE DISTRICT				
		60-6060-27101	Revenue	:	2019	\$269.11
					2018	\$26.12
					2017	\$24.27
					2016	\$22.90
					2015	\$2.57
					2014	\$0.98
					2013	\$0.08
					2012	\$0.11
					2011	\$0.09
					2010	\$0.11
					2009	\$0.01
					2007	\$0.11
					2006	\$0.02
					2002	\$0.05
		00.0000.07400			1995	\$0.04
		60-6060-27102	Interest Revenue		2019	\$2.01
					2018	\$2.04
					2017	\$4.01
					2016	\$5.04 \$0.85
					2015 2014	\$0.85 \$0.41
					2014	\$0.41 \$0.05
					2013	\$0.05 \$0.05
					2012	\$0.05 \$0.05
					2010	\$0.08
					2009	\$0.00
					2003	\$0.10
					2006	\$0.02
					2002	\$0.06
					1995	(\$0.01)
		60-6060-27103	Refund Interest Revenue		2020	(\$0.93)
				Fund ¹	Total:	\$360.41
				District ⁻	Total:	\$360.41
				Totals by Year:	2020	(\$0.93)
					2019	\$271.12
					2018	\$28.16
					2017	\$28.28
					2016	\$27.94
					2015	\$3.42
					2014	\$1.39
					2013	\$0.13
					2012	\$0.16
					2011	\$0.14
					2010	\$0.19
					2009	\$0.19
					2007	\$0.21
					2006	\$0.04
					2002	\$0.11
					1995	\$0.03



MCKENZIE RURAL FIRE PROTECTION DISTRICT 60-6072 MCKENZIE RFPD	District	Fund	Account	Description	Year	Period Revenue
60-6072-27101 Revenue 2019 \$4,396.95 2017 \$263.11 2016 \$245.01 2015 \$28.00 2014 \$10.87 2013 \$1.05 2012 \$1.16 2011 \$0.99 2011 \$0.99 2010 \$1.16 2009 \$0.20 2008 \$0.09 2008 \$0.09 2007 \$1.37 2006 \$0.35 2002 \$0.87 2001 \$0.04 4995 \$0.51 4	MCKEN	ZIE RUR	AL FIRE PROTECTION DISTRICT			
60-6072-27101 Revenue 2019 \$4,396.95 2017 \$263.11 2016 \$245.01 2015 \$28.00 2014 \$10.87 2013 \$1.05 2012 \$1.16 2011 \$0.99 2011 \$0.99 2010 \$1.16 2009 \$0.20 2008 \$0.09 2008 \$0.09 2007 \$1.37 2006 \$0.35 2002 \$0.87 2001 \$0.04 4995 \$0.51 4		60-6072	2 MCKENZIE RFPD			
2018 \$420.98 2017 \$263.11 2016 \$245.01 2015 \$28.01 2015 \$28.01 2014 \$10.87 2013 \$1.05 2012 \$1.16 2010 \$1.16 2010 \$1.16 2009 \$0.20 2008 \$0.09 2007 \$1.37 2006 \$0.035 2002 \$0.087 2001 \$0.04 40.087 2001 \$0.04 40.087 2001 \$0.04 40.087 2001 \$0.04 40.087 2001 \$0.04 40.087 2001 \$0.04 40.087 2001 \$0.04 40.087 2001 \$0.04 40.087 2001 \$0.05 \$				Revenue	2019	\$4,396.95
2017 \$283.11 2016 \$245.01 2015 \$28.00 2014 \$10.87 2013 \$1.05 2012 \$1.16 2010 \$1.16 2010 \$1.16 2010 \$1.16 2010 \$1.16 2010 \$1.16 2010 \$1.16 2010 \$1.16 2010 \$1.16 2010 \$0.04 2017 \$1.37 2006 \$0.35 2017 \$1.37 2006 \$0.35 2011 \$0.94 2011 \$0.99 \$0.20 \$0.20 \$0.20 \$0.87 2011 \$0.94 \$0.95 \$0.9						
2016 \$245.01 2017 \$28.00 2014 \$10.87 2013 \$10.87 2013 \$10.87 2011 \$0.99 2010 \$11.65 2009 \$0.20 2008 \$0.09 2009 \$0.20 2008 \$0.09 2009 \$0.20 2008 \$0.09 2009 \$0.20 2008 \$0.09 2009 \$0.20 2008 \$0.09 2009 \$0.20 2008 \$0.09 2009 \$0.35 2000 \$0.87 2001 \$0.04 1995 \$0.51 \$0.5						
\$10.87 \$10.87 \$10.55 \$10.55 \$2012 \$1.165 \$2014 \$10.90 \$10					2016	
100 100					2015	\$28.00
2012 \$1.16 2011 \$0.99 \$0.20 2000 \$0.20 2000 \$0.0						
2011 \$0.99					2013	\$1.05
\$1.6 2009 \$0.20 \$0.04 \$0.95 \$0.51					2012	\$1.16
\$0.20 \$0.08 \$0.09 \$0.20 \$0.08 \$0.09 \$0.09 \$0.00 \$0.05 \$0.00 \$0.05 \$0.00 \$0.05 \$0.00 \$0.05 \$0.00					2011	\$0.99
2008 \$0.09					2010	\$1.16
1007 1008 1008 1009					2009	\$0.20
Company					2008	\$0.09
1000 1000					2007	\$1.37
1995 \$0.04 1995 \$0.51 1995 \$0.51 1995 \$0.51 2019 \$32.89 2017 \$43.39 2016 \$53.79 2015 \$9.18 2014 \$4.58 2012 \$0.58 2011 \$0.57 2010 \$0.75 2010 \$0.75 2008 \$0.08 2009 \$0.14 2008 \$0.08 2007 \$1.19 2006 \$0.32 2007 \$1.19 2006 \$0.32 2001 \$0.05 1995 \$0.01 50.01 60-6072-27103 Refund Interest Revenue 2020 \$11.48 Fund Total: \$5,543.42 62-6072 MCKENZIE RFPD - BOND 62-6072-27101 Revenue 1995 \$0.02 60-6072-27101 Revenue 1995 \$0.02 50.02 \$0.02 50.03 \$0.04 50.05 \$0.05 50.05 \$0					2006	\$0.35
1995 \$0.51					2002	\$0.87
Interest Revenue 2019 \$32.89 2018 \$33.25 2017 \$43.39 2016 \$53.79 2016 \$53.79 2015 \$9.18 2014 \$4.58 2013 \$0.46 2012 \$0.58 2011 \$0.57 2010 \$0.75 2000 \$0.14 2008 \$0.08 2007 \$1.19 2006 \$0.32 2002 \$1.07 2001 \$0.05					2001	\$0.04
2018 \$33.25 2017 \$43.39 2016 \$53.79 2015 \$9.18 2014 \$4.58 2013 \$0.46 2012 \$0.58 2011 \$0.57 2010 \$0.75 2009 \$0.14 2008 \$0.08 2007 \$1.19 2006 \$0.32 2007 \$1.07 2001 \$0.05 50.10 60-6072-27103 Refund Interest Revenue 2020 \$(\$11.48) Fund Total: \$5,543.42 62-6072 MCKENZIE RFPD - BOND 62-6072-27101 Revenue 1995 \$0.02					1995	\$0.51
2017 \$43.39 2016 \$53.79 2015 \$9.18 2014 \$4.58 2013 \$0.46 2012 \$0.58 2011 \$0.57 2010 \$0.75 2009 \$0.14 2008 \$0.08 2007 \$1.19 2006 \$0.32 2002 \$1.07 2001 \$0.05 50.05 1995 \$(\$0.10) 60-6072-27103 Refund Interest Revenue 2020 \$(\$11.48) Fund Total: \$5,543.42 62-6072 MCKENZIE RFPD - BOND 62-6072-27101 Revenue 1995 \$0.02			60-6072-27102	Interest Revenue	2019	\$32.89
2016 \$53.79 2015 \$9.18 2014 \$4.58 2013 \$0.46 2012 \$0.58 2011 \$0.57 2010 \$0.75 2009 \$0.14 2008 \$0.08 2007 \$1.19 2006 \$0.32 2002 \$1.07 2001 \$0.05 1995 \$0.05 1995 \$0.10 \$0					2018	\$33.25
\$9.18 2014 \$4.58 2014 \$4.58 2013 \$0.46 2012 \$0.58 2011 \$0.57 2010 \$0.75 2009 \$0.14 2008 \$0.08 2007 \$1.19 2006 \$0.32 2002 \$1.07 2001 \$0.05					2017	\$43.39
2014 \$4.58 2013 \$0.46 2012 \$0.58 2011 \$0.57 2010 \$0.75 2009 \$0.14 2008 \$0.08 2007 \$1.19 2006 \$0.32 2002 \$1.07 2001 \$0.05 2002 \$1.07 2001 \$0.05 1995 \$(\$0.10) 60-6072-27103 Refund Interest Revenue 2020 \$(\$11.48) Fund Total: \$5,543.42 62-6072 MCKENZIE RFPD - BOND 62-6072-27101 Revenue 1995 \$0.02 4.58 2011 \$0.45 2011 \$0.57 2002 \$1.07 2001 \$0.05 1995 \$0.10 2002 \$1.07 2003 \$1.07 2004 \$1.07 2005 \$1.07 2006 \$0.32 2007 \$1.19 2008 \$0.02 2009 \$0.14 2009 \$0.14 2008 \$0.02 2009 \$0.14 2009 \$0.14 2008 \$0.02 2009 \$0.14 2009 \$0.14 2008 \$0.02 2009 \$0.14 2008 \$0.02 2009 \$0.14 2008 \$0.02 2009 \$0.14 2008 \$0.02 2009 \$0.14 2009 \$0.14 2009 \$0.14 2008 \$0.02 2009 \$0.14 2009 \$0.02 2000 \$0.02					2016	\$53.79
2013 \$0.46 2012 \$0.58 2011 \$0.57 2010 \$0.75 2010 \$0.75 2009 \$0.14 2008 \$0.08 2007 \$1.19 2006 \$0.32 2002 \$1.07 2001 \$0.05 1995 \$0.010 \$0.05					2015	\$9.18
2012 \$0.58 2011 \$0.57 2010 \$0.75 2010 \$0.75 2009 \$0.14 2008 \$0.08 2007 \$1.19 2006 \$0.32 2002 \$1.07 2001 \$0.05 1995 \$0.010 \$0.10					2014	\$4.58
2011 \$0.57					2013	\$0.46
2010 \$0.75					2012	\$0.58
2009 \$0.14 2008 \$0.08 \$0.08 \$0.08 \$0.08 \$0.09 \$0.14 \$007 \$1.19 \$006 \$0.32 \$006 \$0.32 \$002 \$1.07 \$001 \$0.05 \$0.					2011	\$0.57
2008 \$0.08					2010	\$0.75
2007 \$1.19 2006 \$0.32 2002 \$1.07 2001 \$0.05 2001 \$0.05 1995 \$0.10) \$0.05 \$0.6072-27103 Refund Interest Revenue 2020 \$1.48) \$5,543.42 \$62-6072 MCKENZIE RFPD - BOND 62-6072-27101 Revenue 1995 \$0.02					2009	\$0.14
2006 \$0.32					2008	
2002 \$1.07 2001 \$0.05 1995 (\$0.10) 60-6072-27103 Refund Interest Revenue 2020 (\$11.48) Fund Total: \$5,543.42 62-6072 MCKENZIE RFPD - BOND 62-6072-27101 Revenue 1995 \$0.02					2007	\$1.19
2001 \$0.05 1995 (\$0.10)					2006	\$0.32
60-6072-27103 Refund Interest Revenue 2020 (\$11.48) Fund Total: \$5,543.42 62-6072 MCKENZIE RFPD - BOND 62-6072-27101 Revenue 1995 \$0.02						
60-6072-27103 Refund Interest Revenue 2020 (\$11.48) Fund Total: \$5,543.42 62-6072 MCKENZIE RFPD - BOND 62-6072-27101 Revenue 1995 \$0.02						
62-6072 MCKENZIE RFPD - BOND Fund Total: \$5,543.42 62-6072-27101 Revenue 1995 \$0.02						
62-6072 MCKENZIE RFPD - BOND 62-6072-27101 Revenue 1995 \$0.02			60-6072-27103	Refund Interest Revenue	2020	(\$11.48)
62-6072-27101 Revenue 1995 \$0.02		62-607	MCKENZIE DEDD - DOND		Fund Total:	\$5,543.42
		02-007		Revenue	1995	\$0.02
					Fund Total:	\$0.02



From 03-01-2020 To 03-31-2020

District Fund Account Description Year **Period Revenue District Total:** \$5,543.44 2020 Totals by Year: (\$11.48) 2019 \$4,429.84 2018 \$454.23 2017 \$306.50 2016 \$298.80 2015 \$37.18 2014 \$15.45 2013 \$1.51 2012 \$1.74 2011 \$1.56 2010 \$1.91 2009 \$0.34 2008 \$0.17 2007 \$2.56 2006 \$0.67

2002

2001

1995

\$1.94

\$0.09

\$0.43



District	Fund	Account	Description	Year	Period Revenue
MOHAW	/K VALLI	EY RURAL FIRE PROTECTION DIST			
	60-604	5 MOHAWK VALLEY RFPD			
		60-6045-27101	Revenue	2019	\$2,381.88
				2018	\$225.52
				2017	\$115.83
				2016	\$106.76
				2015	\$12.13
				2014	\$4.69
				2013	\$0.45
				2012	\$0.50
				2011	\$0.42
				2010	\$0.49
				2009	\$0.07
				2008	\$0.04
				2007	\$0.64
				2006	\$0.17
				2002	\$0.45
				2001	\$0.02
				1995	\$0.21
		60-6045-27102	Interest Revenue	2019	\$17.83
				2018	\$17.86
				2017	\$19.09
				2016	\$23.44
				2015	\$3.98
				2014	\$1.97
				2013	\$0.20
				2012	\$0.24
				2011	\$0.24
				2010	\$0.32
				2009	\$0.06
				2008	\$0.03
				2007	\$0.57
				2006	\$0.16
				2002	\$0.55
				2001	\$0.03
				1995	(\$0.04)
		60-6045-27103	Refund Interest Revenue	2020	(\$5.42)
				Fund Total:	\$2,931.38



From 03-01-2020 To 03-31-2020

District Fund Account Description Year **Period Revenue** \$2,931.38 **District Total:** 2020 Totals by Year: (\$5.42)2019 \$2,399.71 2018 \$243.38 2017 \$134.92 2016 \$130.20 2015 \$16.11 2014 \$6.66 2013 \$0.65 2012 \$0.74 2011 \$0.66 2010 \$0.81 2009 \$0.13 2008 \$0.07 2007 \$1.21 2006 \$0.33 2002 \$1.00

\$0.05

\$0.17

2001



District	Fund	Account	Description		Year	Period Revenue
MONRO		FIRE PROTECTION DISTRICT 5J				
	60-6046	MONROE RFPD				
		60-6046-27101	Revenue		2019	\$89.91
					2018	\$8.91
					2017	\$5.59
					2016	\$5.32
					2015	\$0.61
					2014	\$0.25
					2013	\$0.01
					2012	\$0.02
					2011	\$0.02
					2010	\$0.02
					2007	\$0.03
					2006	\$0.01
					2002	\$0.03
					1995	\$0.01
		60-6046-27102	Interest Revenue		2019	\$0.67
					2018	\$0.73
					2017	\$0.95
					2016	\$1.16
					2015	\$0.20
					2014	\$0.11
					2013	\$0.01
					2012	\$0.01
					2011	\$0.01
					2010	\$0.01
					2007	\$0.03
					2006	\$0.01
					2002	\$0.03
		60-6046-27103	Refund Interest Revenue		2020	(\$0.24)
				Fund	l Total:	\$114.43
				Distric	t Total:	\$114.43
			ſ	Totals by Year:	2020	(\$0.24)
				Totals by Teal.	2019	\$90.58
						\$9.64
					2018	
					2017	\$6.54
					2016	\$6.48
					2015	\$0.81
					2014	\$0.36
					2013	\$0.02
					2012	\$0.03
					2011	\$0.03
					2010	\$0.03
					2007	\$0.06
					2006	\$0.02
					2002	\$0.06
					1995	\$0.01
			L		1000	ψ0.01



Run: 4/2/2020 10:04:05 AM

LANE COUNTY

District Fund	Account	Description	Year	Period Revenue
OREGON DEPT	T. OF FORESTRY			
55-00	00 OREGON DEPT. OF FORESTRY			
	55-0000-27101	Revenue	2019	\$821.21
			2018	\$81.97
			2017	\$40.75
			2016	\$38.30
			2015	\$4.38
			2014	\$1.78
			2013	\$0.19
			2012	\$0.21
			2011	\$0.17
			2010	\$0.19
			2009	\$0.03
			2008	\$0.02
			2007	\$0.21
			2006	\$0.06
			2002	\$0.13
			2001	\$0.01
			1995	\$0.71
	55-0000-27102	Interest Revenue	2019	\$6.12
			2018	\$6.49
			2017	\$6.68
			2016	\$8.42
			2015	\$1.43
			2014	\$0.75
			2013	\$0.07
			2012	\$0.10
			2011	\$0.10
			2010	\$0.12
			2009	\$0.02
			2007	\$0.18
			2006	\$0.05
			2002	\$0.16
			2001	\$0.01
			1995	(\$0.14)
	55-0000-27103	Refund Interest Revenue	2020	(\$1.92)
			Fund Total:	\$1,018.96
55-00	OREGON DEPT. OF FORESTRY 55-0001-27101	Revenue	2019	\$1,005.86
	33 0001 21 101		2019	\$99.24
			2017	\$42.12
			2016	\$40.28
			2015	\$4.74
			2014	\$1.88
			2013	\$0.19
			2012	\$0.21
			2011	\$0.18
			2010	\$0.22
			2009	\$0.03
			2008	\$0.03
			2007	\$0.20
			2006	\$0.05
			2002	\$0.13
				733.10



District	Fund	Account	Description	Year	Period Revenue
		55-0001-27101	Revenue	2001	\$0.01
		55-0001-27102	Interest Revenue	2019	\$7.51
				2018	\$7.82
				2017	\$6.92
				2016	\$8.87
				2015	\$1.55
				2014	\$0.81
				2013	\$0.07
				2012	\$0.11
				2011	\$0.11
				2010	\$0.15
				2009	\$0.02
				2008	\$0.01
				2007	\$0.18
				2006	\$0.05
				2002	\$0.17
				2001	\$0.01
		55-0001-27103	Refund Interest Revenue	2020	(\$2.12)
				Fund Total:	\$1,227.61
	55-0002	2 OREGON DEPT. OF FORESTRY 55-0002-27101	Revenue	2019	¢1 200 44
		33-0002-27 101	Revenue		\$1,398.44 \$119.84
				2018	
				2017	\$84.38
				2016	\$77.39
				2015	\$8.80
				2014	\$3.53
				2013	\$0.36
				2012	\$0.38
				2011	\$0.32
				2010	\$0.37
				2009	\$0.06
				2008	\$0.03
				2007	\$0.40
				2006	\$0.11
				2002	\$0.27
				2001	\$0.01
		55-0002-27102	Interest Revenue	2019	\$10.49
				2018	\$9.46
				2017	\$13.91
				2016	\$17.00
				2015	\$2.91
				2014	\$1.49
				2013	\$0.15
				2012	\$0.18
				2011	\$0.18
				2010	\$0.24
				2009	\$0.05
				2008	\$0.02
				2007	\$0.36
				2006	\$0.10
				2002	\$0.34
				2001 2020	\$0.02
		55-0002-27103	Refund Interest Revenue		(\$3.60)



District	Fund	Account	Description	Year	Period Revenue
				Fund Total:	\$1,747.99
	55-0003	OREGON DEPT. OF FORESTRY			
		55-0003-27101	Revenue	2019	\$1,820.99
				2018	\$158.91
				2017	\$103.79
				2016	\$99.40
				2015	\$11.15
				2014	\$4.36
				2013	\$0.44
				2012	\$0.49
				2011	\$0.42
				2010	\$0.51
				2009	\$0.08
				2008	\$0.05
				2007	\$0.46
				2006	\$0.12
				2002	\$0.31
				2001	\$0.02
		55-0003-27102	Interest Revenue	2019	\$13.65
				2018	\$12.55
				2017	\$17.09
				2016	\$21.85
				2015	\$3.66
				2014	\$1.83
				2013	\$0.19
				2012	\$0.24
				2011	\$0.24
				2010	\$0.33
				2009	\$0.06
				2008	\$0.03
				2007	\$0.40
				2006	\$0.11
				2002	\$0.37
				2001	\$0.02
		55-0003-27103	Refund Interest Revenue	2020	(\$4.55)
				Fund Total:	\$2,269.57



From 03-01-2020 To 03-31-2020

istrict	Fund	Account	Description		Year	Period Revenue
				District 1	Total:	\$6,264.13
				Totals by Year:	2020	(\$12.19)
					2019	\$5,084.27
					2018	\$496.28
					2017	\$315.64
					2016	\$311.51
					2015	\$38.62
					2014	\$16.43
					2013	\$1.66
					2012	\$1.92
					2011	\$1.72
					2010	\$2.13
					2009	\$0.35
					2008	\$0.19
					2007	\$2.39
					2006	\$0.65
					2002	\$1.88

\$0.11

\$0.57

2001



District	Fund	Account	Description	Year	Period Revenue
PLEASA	ANT HILL	RURAL FIRE PROTECTION DIST			
	60-604	8 PLEASANT HILL RFPD			
		60-6048-27101	Revenue	2019	\$1,187.92
				2018	\$113.21
				2017	\$72.39
				2016	\$66.63
				2015	\$7.61
				2014	\$2.93
				2013	\$0.28
				2012	\$0.30
				2011	\$0.26
				2010	\$0.29
				2009	\$0.05
				2008	\$0.02
				2007	\$0.32
				2006	\$0.08
				2002	\$0.20
				2001	\$0.01
				1995	\$0.17
		60-6048-27102	Interest Revenue	2019	\$8.87
				2018	\$8.98
				2017	\$11.92
				2016	\$14.63
				2015	\$2.51
				2014	\$1.23
				2013	\$0.13
				2012	\$0.15
				2011	\$0.15
				2010	\$0.20
				2009	\$0.03
				2008	\$0.01
				2007	\$0.27
				2006	\$0.07
				2002	\$0.25
				2001	\$0.01
				1995	(\$0.03)
		60-6048-27103	Refund Interest Revenue	2020	(\$3.14)
				Fund Total:	\$1,498.91



From 03-01-2020 To 03-31-2020

District Fund Account Description Year **Period Revenue District Total:** \$1,498.91 2020 Totals by Year: (\$3.14)2019 \$1,196.79 2018 \$122.19 2017 \$84.31 2016 \$81.26 2015 \$10.12 2014 \$4.16 2013 \$0.41 2012 \$0.45 2011 \$0.41 2010 \$0.49 2009 \$0.08 2008 \$0.03 2007 \$0.59 2006 \$0.15 2002 \$0.45

\$0.02

\$0.14

2001



District F	Fund	Account	Description	Year	Period Revenue
SANTA CL	ARA R	RURAL FIRE PROTECTION DIST			
6	60-6052	2 SANTA CLARA RFPD			
		60-6052-27101	Revenue	2019	\$3,158.47
				2018	\$302.37
				2017	\$189.72
				2016	\$177.08
				2015	\$20.28
				2014	\$5.52
				2013	\$0.84
				2012	\$0.92
				2011	\$0.78
				2010	\$0.95
				2009	\$0.14
				2008	\$0.04
				2007	\$0.64
				2006	\$0.17
				2002	\$0.45
				2001	\$0.02
				1995	\$0.40
		60-6052-27102	Interest Revenue	2019	\$23.62
				2018	\$23.90
				2017	\$31.28
				2016	\$38.90
				2015	\$6.66
				2014	\$2.32
				2013	\$0.38
				2012	\$0.47
				2011	\$0.45
				2010	\$0.62
				2009	\$0.11
				2008	\$0.03
				2007	\$0.56
				2006	\$0.15
				2002	\$0.54
				2001	\$0.03
				1995	(\$0.08)
		60-6052-27103	Refund Interest Revenue	2020	(\$8.06)
				Fund Total:	\$3,980.67



From 03-01-2020 To 03-31-2020

District Fund Account Description Year **Period Revenue District Total:** \$3,980.67 2020 Totals by Year: (\$8.06)2019 \$3,182.09 2018 \$326.27 2017 \$221.00 2016 \$215.98 2015 \$26.94 2014 \$7.84 2013 \$1.22 2012 \$1.39 2011 \$1.23 2010 \$1.57 2009 \$0.25 2008 \$0.07 2007 \$1.20 2006 \$0.32 2002 \$0.99

\$0.05

\$0.32

2001



Run: 4/2/2020 10:04:05 AM

LANE COUNTY

Fund Revenue Distribution For Period

District Fund	Account	Description	Year	Period Revenue
SIUSLAW VAL	LEY FIRE & RESCUE			
60-60	56 SIUSLAW VALLEY FIRE & RESCUE			
	60-6056-27101	Revenue	2019	\$7,989.24
			2018	\$560.90
			2017	\$347.85
			2016	\$324.30
			2015	\$37.24
			2014	\$14.54
			2013	\$1.17
			2012	\$1.23
			2011	\$1.04
			2010	\$0.99
			2009	\$0.15
			2008	\$0.06
			2007	\$1.05
			2006	\$0.27
			2002	\$0.64
			2001	\$0.03
			1995	\$0.20
	60-6056-27102	Interest Revenue	2019	\$59.74
			2018	\$44.30
			2017	\$57.35
			2016	\$71.22
			2015	\$12.23
			2014	\$6.13
			2013	\$0.51
			2012	\$0.61
			2011	\$0.59
			2010	\$0.64
			2009	\$0.11
			2008	\$0.06
			2007	\$0.91
			2006	\$0.25
			2002	\$0.78
			2001	\$0.04
			1995	(\$0.04)
	60-6056-27103	Refund Interest Revenue	2020	(\$16.45)
			Fund Total:	\$9,519.88



From 03-01-2020 To 03-31-2020

District Fund Account Description Year **Period Revenue District Total:** \$9,519.88 2020 Totals by Year: (\$16.45) 2019 \$8,048.98 2018 \$605.20 2017 \$405.20 2016 \$395.52 2015 \$49.47 2014 \$20.67 2013 \$1.68 2012 \$1.84 2011 \$1.63 2010 \$1.63 2009 \$0.26 2008 \$0.12 2007 \$1.96 2006 \$0.52

2002

2001

1995

\$1.42

\$0.07

\$0.16



District	Fund	Account	Description		Year	Period Revenue
SOUTH		OUNTY FIRE & RESCUE				_
	60-6065					
		60-6065-27101	Revenue		2019	\$10,731.52
					2018	\$1,034.11
					2017	\$648.47
					2016	\$600.24
					2015	\$56.77
					2014	\$21.67
					2013	\$2.09
					2012	\$1.64
					2011	\$1.38
					2010	\$1.64
					2009	\$0.25
					2008	\$0.11
					2007	\$1.70
					2006	\$0.43
		60-6065-27102	Interest Revenue		2019	\$80.26
					2018	\$81.73
					2017	\$106.94
					2016	\$131.78
					2015	\$18.62
					2014	\$9.14
					2013	\$0.90
					2012	\$0.81
					2011	\$0.79
					2010	\$1.07
					2009	\$0.18
					2008	\$0.09
					2007	\$1.48
					2006	\$0.40
		60-6065-27103	Refund Interest Revenue		2020	(\$27.75)
				Fund	l Total:	\$13,508.46
				Distric	t Total:	\$13,508.46
				Totals by Year:	2020	(\$27.75)
					2019	\$10,811.78
					2018	\$1,115.84
					2017	\$755.41
					2016	\$732.02
					2015	\$75.39
					2014	\$30.81
					2013	\$2.99
					2012	\$2.45
					2012	\$2.45
					2010	\$2.71
					2009	\$0.43
					2008	\$0.20
					2007	\$3.18
					2006	\$0.83
				·		



LANE COUNTY

Fund Revenue Distribution For Period

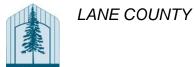
District	Fund	Account	Description	Year	Period Revenue
SOUTH	ERN LAN	E COUNTY FIRE PE	OTECTION DIS		
	60-6064	SOUTHERN LAI	IE COUNTY FIRE PROTECTION DISTRICT		
		60-6064-27101	Revenue	2002	\$0.37
				2001	\$0.02
				1995	\$0.32
		60-6064-27102	Interest Revenue	2002	\$0.45
				2001	\$0.02
				1995	(\$0.06)
				Fund Total:	\$1.12
				District Total:	\$1.12
				Totals by Year: 2002	\$0.82
				2001	\$0.04
				1995	\$0.26



LANE COUNTY


Fund Revenue Distribution For Period From 03-01-2020 To 03-31-2020

District	Fund	Account	Description		Year	Period Revenue
SWISSH	IOME DE	ADWOOD RURAL FIRE PROTECTION				
	60-6068	S SWISSHOME DEADWOOD RFPD				
		60-6068-27101	Revenue		2019	\$228.56
					2018	\$16.95
					2017	\$10.74
					2016	\$10.01
					2015	\$1.13
					2014	\$0.44
					2013	\$0.05
					2012	\$0.05
					2011	\$0.04
					2010	\$0.05
					2009	\$0.01
					2007	\$0.06
					2006	\$0.01
					2002	\$0.04
		00 0000 07400			1995	\$0.03
		60-6068-27102	Interest Revenue		2019	\$1.69
					2018	\$1.36
					2017	\$1.78
					2016	\$2.24 \$0.37
					2015 2014	\$0.37 \$0.18
					2014	\$0.18 \$0.01
					2013	\$0.01
					2012	\$0.02 \$0.02
					2010	\$0.02
					2007	\$0.03
					2007	\$0.04
					2002	\$0.05
					1995	(\$0.01)
		60-6068-27103	Refund Interest Revenue		2020	(\$0.51)
		00 0000 27 100	Refulla Interest Revende			
					d Total:	\$275.45
				Distric	t Total:	\$275.45
				Totals by Year:	2020	(\$0.51)
					2019	\$230.25
					2018	\$18.31
					2017	\$12.52
					2016	\$12.25
					2015	\$1.50
					2014	\$0.62
					2013	\$0.06
					2012	\$0.07
					2011	\$0.06
					2010	\$0.08
					2009	\$0.01
					2009	\$0.10
					2007	\$0.02
					2002	\$0.09
					1995	\$0.02



Fund Revenue Distribution For Period

District	Fund	Account	Description		Year	Period Revenue
UPPER	MCKENZ	IE RURAL FIRE PROTECTION DIS				
	60-6075					
		60-6075-27101	Revenue		2019	\$711.93
					2018	\$67.75
					2017	\$43.44
					2016	\$40.61
					2015	\$4.66
					2014 2013	\$1.82 \$0.17
					2013	\$0.17
					2012	\$0.12
					2010	\$0.11
					2009	\$0.02
					2007	\$0.11
					2006	\$0.02
					2002	\$0.07
					1995	\$0.07
		60-6075-27102	Interest Revenue		2019	\$5.35
					2018	\$5.36
					2017	\$7.16
					2016	\$8.95
					2015	\$1.52
					2014	\$0.76
					2013	\$0.07
					2012 2011	\$0.07 \$0.06
					2011	\$0.08
					2009	\$0.01
					2007	\$0.10
					2006	\$0.02
					2002	\$0.09
					1995	(\$0.01)
		60-6075-27103	Refund Interest Revenue		2020	(\$1.89)
				Fund	d Total:	\$898.73
				Distric	t Total:	\$898.73
				Totals by Year:	2020	(\$1.89)
					2019	\$717.28
					2018	\$73.11
					2017	\$50.60
					2016	\$49.56
					2015	\$6.18
					2014	\$2.58
					2013	\$0.24
					2012	\$0.20
					2011	\$0.18
					2010	\$0.19
					2009	\$0.03
					2007	\$0.21
					2006	\$0.04
					2002	\$0.16
					1995	\$0.06



Fund Revenue Distribution For Period From 03-01-2020 To 03-31-2020

District Fu	ind Account	Description	Year	Period Revenue
WILLAKEN	ZIE RURAL FIRE PROTECTION DI	ST		
60	-6080 WILLAKENZIE RFPD			
	60-6080-27101	Revenue	2019	\$1,722.41
			2018	\$164.65
			2017	\$103.10
			2016	\$95.93
			2015	\$11.08
			2014	\$4.37
			2013	\$0.45
			2012	\$0.49
			2011	\$0.42
			2010	\$0.50
			2009	\$0.08
			2008	\$0.03
			2007	\$0.53
			2006	\$0.14
			2002	\$0.34
			2001	\$0.02
			1995	\$0.23
	60-6080-27102	Interest Revenue	2019	\$12.87
			2018	\$13.01
			2017	\$17.01
			2016	\$21.09
			2015	\$3.62
			2014	\$1.84
			2013	\$0.19
			2012	\$0.24
			2011	\$0.24
			2010	\$0.32
			2009	\$0.06
			2008	\$0.03
			2007	\$0.46
			2006	\$0.13
			2002	\$0.40
			2001	\$0.02
			1995	(\$0.05)
	60-6080-27103	Refund Interest Revenue	2020	(\$4.48)
			Fund Total:	\$2,171.77



From 03-01-2020 To 03-31-2020

District Fund Account Description Year **Period Revenue** \$2,171.77 **District Total:** 2020 Totals by Year: (\$4.48)2019 \$1,735.28 2018 \$177.66 2017 \$120.11 2016 \$117.02 \$14.70 2015 2014 \$6.21 2013 \$0.64 2012 \$0.73 2011 \$0.66 2010 \$0.82 2009 \$0.14 2008 \$0.06 2007 \$0.99 2006 \$0.27

2002

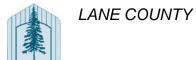
2001

1995

\$0.74

\$0.04

\$0.18



Fund Revenue Distribution For Period From 03-01-2020 To 03-31-2020

District	Fund	Account	Description	Year	Period Revenue
ZUMWA	LT RURA	AL FIRE PROTECTION DISTRICT			
	60-6084	4 ZUMWALT RFPD			
		60-6084-27101	Revenue	2019	\$943.97
				2018	\$92.45
				2017	\$57.44
				2016	\$55.03
				2015	\$6.02
				2014	\$2.30
				2013	\$0.21
				2012	\$0.23
				2011	\$0.19
				2010	\$0.24
				2009	\$0.04
				2008	\$0.02
				2007	\$0.25
				2006	\$0.07
				2002	\$0.17
				2001	\$0.01
				1995	\$0.15
		60-6084-27102	Interest Revenue	2019	\$7.06
				2018	\$7.34
				2017	\$9.46
				2016	\$12.08
				2015	\$1.99
				2014	\$0.97
				2013	\$0.08
				2012	\$0.12
				2011	\$0.12
				2010	\$0.16
				2009	\$0.02
				2007	\$0.23
				2006	\$0.06
				2002	\$0.22
				2001	\$0.01
				1995	(\$0.03)
		60-6084-27103	Refund Interest Revenue	2020	(\$2.48)
				Fund Total:	\$1,196.20



From 03-01-2020 To 03-31-2020

Totals by Year: 2020 (\$2 2019 \$951 2018 \$99 2017 \$66 2016 \$67 2015 \$8 2014 \$3 2013 \$0 2012 \$0 2011 \$0 2010 \$0 2009 \$0 2008 \$0 2007 \$0 2006 \$60	istrict	Fund	Account	Description	Υ	'ear	Period Revenue
2019 \$951 2018 \$995 2017 \$66 2016 \$67 2015 \$8 2014 \$3 2013 \$0 2012 \$0 2011 \$0 2010 \$0 2009 \$0 2008 \$0 2007 \$0 2006 \$0					District To	otal:	\$1,196.20
2018 \$99 2017 \$66 2016 \$67 2015 \$8 2014 \$3 2013 \$0 2012 \$0 2011 \$0 2010 \$0 2009 \$0 2008 \$0 2007 \$0 2006 \$0					Totals by Year: 20	020	(\$2.48)
2017 \$666 2016 \$67 2015 \$8 2014 \$3 2013 \$0 2012 \$0 2011 \$0 2010 \$0 2009 \$0 2008 \$0 2007 \$0 2006 \$0					20	019	\$951.03
2016 \$67 2015 \$8 2014 \$3 2013 \$0 2012 \$0 2011 \$0 2010 \$0 2009 \$0 2008 \$0 2007 \$0 2006 \$0					20	018	\$99.79
2015 \$8 2014 \$3 2013 \$0 2012 \$0 2011 \$0 2010 \$0 2009 \$0 2008 \$0 2007 \$0 2006 \$0					20	017	\$66.90
2014 \$3 2013 \$0 2012 \$0 2011 \$0 2010 \$0 2009 \$0 2008 \$0 2007 \$0 2006 \$0					20	016	\$67.11
2013 \$0 2012 \$0 2011 \$0 2010 \$0 2009 \$0 2008 \$0 2007 \$0 2006 \$0					20	015	\$8.01
2012 \$0 2011 \$0 2010 \$0 2009 \$0 2008 \$0 2007 \$0 2006 \$0					20	014	\$3.27
2011 \$0 2010 \$0 2009 \$0 2008 \$0 2007 \$0 2006 \$0					20	013	\$0.29
2010 \$0 2009 \$0 2008 \$0 2007 \$0 2006 \$0					20	012	\$0.35
2009 \$0 2008 \$0 2007 \$0 2006 \$0					20	011	\$0.31
2008 \$0 2007 \$0 2006 \$0					20	010	\$0.40
2007 \$0 2006 \$0					20	009	\$0.06
2006 \$0					20	800	\$0.02
					20	007	\$0.48
2002 \$0					20	006	\$0.13
					20	002	\$0.39

\$0.02

\$0.12

2001



District Fun	d Account	Description	Year	Period Revenue
FERN RIDGE	LIBRARY DISTRICT			
69-6	925 FERN RIDGE LIBRAR	Y DISTRICT		
	69-6925-27101	Revenue	2019	\$2,055.68
			2018	\$195.19
			2017	\$122.42
			2016	\$96.97
			2015	\$10.88
			2014	\$4.18
			2013	\$0.39
			2012	\$0.44
			2011	\$0.39
			2010	\$0.47
			2009	\$0.07
			2008	\$0.03
			2007	\$0.47
			2006	\$0.12
			2002	\$0.24
			2001	\$0.01
			1995	\$0.12
	69-6925-27102	Interest Revenue	2019	\$15.35
			2018	\$15.43
			2017	\$20.18
			2016	\$21.27
			2015	\$3.55
			2014	\$1.74
			2013	\$0.17
			2012	\$0.21
			2011	\$0.21
			2010	\$0.29
			2009	\$0.05
			2008	\$0.03
			2007	\$0.42
			2006	\$0.11
			2002	\$0.29
			2001	\$0.02
			1995	(\$0.02)
	69-6925-27103	Refund Interest Revenue	2020	(\$5.25)
			Fund Total:	\$2,562.12



From 03-01-2020 To 03-31-2020

District	Fund	Account	Description	Year	Period Revenue
				District Total:	\$2,562.12
				Totals by Year: 2020	(\$5.25)
				2019	\$2,071.03
				2018	\$210.62
				2017	\$142.60
				2016	\$118.24
				2015	\$14.43
				2014	\$5.92
				2013	\$0.56
				2012	\$0.65
				2011	\$0.60
				2010	\$0.76
				2009	\$0.12
				2008	\$0.06
				2007	\$0.89
				2006	\$0.23
				2002	\$0.53

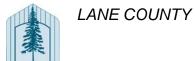
\$0.03

\$0.10

2001



District	Fund	Account	Description	Year	Period Revenue
LANE L	IBRARY D	DISTRICT			
	69-6950	LANE LIBRARY DISTRICT			
		69-6950-27101	Revenue	2019	\$1,281.12
				2018	\$121.63
				2017	\$74.94
				2016	\$69.36
				2015	\$7.86
				2014	\$3.06
				2013	\$0.29
				2012	\$0.34
				2011	\$0.27
				2010	\$0.32
				2009	\$0.05
				2008	\$0.02
				2007	\$0.32
				2006	\$0.08
		69-6950-27102	Interest Revenue	2019	\$9.57
				2018	\$9.59
				2017	\$12.36
				2016	\$15.23
				2015	\$2.58
				2014	\$1.28
				2013	\$0.13
				2012	\$0.16
				2011	\$0.16
				2010	\$0.21
				2009	\$0.04
				2008	\$0.01
				2007	\$0.28
		60 6050 27102	Refund Interest Revenue	2006	\$0.07
		69-6950-27103	Refund interest Revenue	2020	(\$3.28)
				Fund Total:	\$1,608.05
				District Total:	\$1,608.05
				Totals by Year: 2020	(\$3.28)
				2019	\$1,290.69
				2018	\$131.22
				2017	\$87.30
				2016	\$84.59
				2015	\$10.44
				2014	\$4.34
				2013	\$0.42
				2013	\$0.42 \$0.50
				2011	\$0.43
				2010	\$0.53
				2009	\$0.09
				2008	\$0.03
				2007	\$0.60
				2006	\$0.15



Fund Revenue Distribution For Period

District	Fund	Account	Description	Year	Period Revenue
SIUSLA	W PUBLI	IC LIBRARY DISTRICT			
	69-697	5 SIUSLAW PUBLIC LIBRARY DISTR	RICT		
		69-6975-27101	Revenue	2019	\$2,963.57
				2018	\$280.78
				2017	\$175.64
				2016	\$163.26
				2015	\$18.74
				2014	\$7.33
				2013	\$0.71
				2012	\$0.79
				2011	\$0.67
				2010	\$0.83
				2009	\$0.13
				2008	\$0.06
				2007	\$0.96
				2006	\$0.25
				2002	\$0.60
				2001	\$0.03
				1995	\$0.47
		69-6975-27102	Interest Revenue	2019	\$22.18
				2018	\$22.18
				2017	\$28.96
				2016	\$35.83
				2015	\$6.15
				2014	\$3.09
				2013	\$0.31
				2012	\$0.40
				2011	\$0.39
				2010	\$0.53
				2009	\$0.09
				2008	\$0.05
				2007	\$0.84
				2006	\$0.23
				2002	\$0.73
				2001	\$0.04
				1995	(\$0.09)
		69-6975-27103	Refund Interest Revenue	2020	(\$7.67)
				Fund Total:	\$3,729.06



From 03-01-2020 To 03-31-2020

District Fund Account Description Year **Period Revenue District Total:** \$3,729.06 2020 Totals by Year: (\$7.67) 2019 \$2,985.75 2018 \$302.96 2017 \$204.60 2016 \$199.09 2015 \$24.89 2014 \$10.42 2013 \$1.02 2012 \$1.19 2011 \$1.06 2010 \$1.36 2009 \$0.22 2008 \$0.11 2007 \$1.80 2006 \$0.48

2002

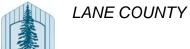
2001

1995

\$1.33

\$0.07

\$0.38



Fund Revenue Distribution For Period From 03-01-2020 To 03-31-2020

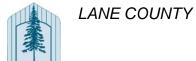
District	Fund	Account	Description	Year	Period Revenue
RIVER RO	DAD PA	RK & RECREATION DISTRICT			
	70-7010	RIVER ROAD PARK & RECREATION	DISTRICT		
		70-7010-27101	Revenue	2019	\$5,745.00
				2018	\$552.60
				2017	\$344.26
				2016	\$322.13
				2015	\$36.99
				2014	\$15.74
				2013	\$1.55
				2012	\$1.71
				2011	\$1.43
				2010	\$1.72
				2009	\$0.27
				2008	\$0.10
				2007	\$1.64
				2006	\$0.43
				2002	\$1.16
				2001	\$0.06
				1995	\$0.93
		70-7010-27102	Interest Revenue	2019	\$42.95
				2018	\$43.66
				2017	\$56.78
				2016	\$70.70
				2015	\$12.14
				2014	\$6.63
				2013	\$0.67
				2012	\$0.85
				2011	\$0.82
				2010	\$1.11
				2009	\$0.19
				2008	\$0.08
				2007	\$1.43
				2006	\$0.39
				2002	\$1.42
				2001	\$0.08
				1995	(\$0.18)
		70-7010-27103	Refund Interest Revenue	2020	(\$15.15)
				Fund Total:	\$7,252.29



Fund Revenue Distribution For Period From 03-01-2020 To 03-31-2020

District Fund Account Description Year Period Revenue

Distric	t Total:	\$7,252.29
Totals by Year:	2020	(\$15.15)
	2019	\$5,787.95
	2018	\$596.26
	2017	\$401.04
	2016	\$392.83
	2015	\$49.13
	2014	\$22.37
	2013	\$2.22
	2012	\$2.56
	2011	\$2.25
	2010	\$2.83
	2009	\$0.46
	2008	\$0.18
	2007	\$3.07
	2006	\$0.82
	2002	\$2.58
	2001	\$0.14
	1995	\$0.75



Fund Revenue Distribution For Period

District	Fund	Account	Description	Year	Period Revenue
WILLAN	IALANE	PARK & RECREATION DIS	TRICT		
	70-702	0 WILLAMALANE PARK	& RECREATION DISTRICT		
		70-7020-27101	Revenue	2019	\$33,882.98
				2018	\$3,266.67
				2017	\$2,053.91
				2016	\$1,931.26
				2015	\$220.67
				2014	\$89.69
				2013	\$8.80
				2012	\$8.06
				2011	\$6.75
				2010	\$8.04
				2009	\$1.27
				2008	\$0.56
				2007	\$9.08
				2006	\$2.32
				2002	\$6.23
				2001	\$0.31
				1995	\$4.59
		70-7020-27102	Interest Revenue	2019	\$253.39
				2018	\$258.15
				2017	\$338.68
				2016	\$424.08
				2015	\$72.36
				2014	\$37.78
				2013	\$3.81
				2012	\$4.01
				2011	\$3.88
				2010	\$5.19
				2009	\$0.89
				2008	\$0.46
				2007	\$7.94
				2006	\$2.13
				2002	\$7.61
				2001	\$0.40
				1995	(\$0.90)
		70-7020-27103	Refund Interest Revenue	2020	(\$89.67)
				Fund Total:	\$42,831.38



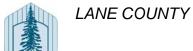
From 03-01-2020 To 03-31-2020

strict	Fund	Account	Description	Year	Period Revenue
				District Total:	\$42,831.38
				Totals by Year: 2020	(\$89.67)
				2019	\$34,136.37
				2018	\$3,524.82
				2017	\$2,392.59
				2016	\$2,355.34
				2015	\$293.03
				2014	\$127.47
				2013	\$12.61
				2012	\$12.07
				2011	\$10.63
				2010	\$13.23
				2009	\$2.16
				2008	\$1.02
				2007	\$17.02
				2006	\$4.45
				2002	\$13.84

\$0.71

\$3.69

2001



Fund Revenue Distribution For Period From 03-01-2020 To 03-31-2020

District	Fund	Account	Description		Year	Period Revenue
ALSEA	SCHOOL	DISTRICT 7J				
	45-4114	ALSEA SCHOOL DISTRICT 7J				
		45-4114-27101	Revenue		2019	\$29.01
					2018	\$2.74
					2017	\$1.74
					2016	\$1.61
					2015	\$0.18
					2014	\$0.06
					2012	\$0.01
					2011	\$0.01
					2010	\$0.01
					2007	\$0.01
		45 444 4 07400	Internal December		2002	\$0.01
		45-4114-27102	Interest Revenue		2019 2018	\$0.32 \$0.32
					2016	\$0.32 \$0.41
					2017	\$0.41 \$0.56
					2015	\$0.07
					2013	\$0.07
					2012	\$0.01
					2011	\$0.01
					2010	\$0.01
					2007	\$0.01
					2002	\$0.01
		45-4114-27103	Refund Interest Revenue		2020	(\$0.07)
				Fund	d Total:	\$37.09
				Distric	t Total:	\$37.09
				Totals by Year:	2020	(\$0.07)
					2019	\$29.33
					2018	\$3.06
					2017	\$2.15
					2016	\$2.17
					2015	\$0.25
					2014	\$0.10
					2012	\$0.02
					2011	\$0.02
					2010	\$0.02
					2007	\$0.02
					2002	\$0.02



District Fund Account	Description	Year	Period Revenue
BETHEL SCHOOL DISTRICT 52			
45-4052 BETHEL SCHOOL DISTRICT 5	32		
45-4052-27101	Revenue	2019	\$48,522.76
		2018	\$4,606.65
		2017	\$2,830.50
		2016	\$2,561.76
		2015	\$392.56
		2014	\$151.34
		2013	\$14.40
		2012	\$16.15
		2011	\$13.55
		2010	\$16.51
		2009	\$2.95
		2008	\$1.27
		2007	\$18.92
		2006	\$4.86
		2002	\$12.48
		2001	\$0.63
		1995	\$7.94
45-4052-27102	Interest Revenue	2019	\$567.19
		2018	\$559.47
		2017	\$715.79
		2016	\$864.25
		2015	\$184.43
		2014	\$90.36
		2013	\$9.76
		2012	\$12.58
		2011	\$12.16
		2010	\$16.66
		2009	\$3.25
		2008	\$1.57
		2007	\$25.87
		2006	\$6.97
		2002	\$23.80
		2001	\$1.24
		1995	(\$2.44)
45-4052-27103	Refund Interest Revenue	2020	(\$127.48)
		Fund Total:	\$62,140.66
47-4521 BETHEL SCHOOL DISTRICT 5	-		
47-4521-27101	Revenue	2019	\$15,157.45
		2018	\$1,425.65
		2017	\$904.40
		2016	\$827.76
47-4521-27102	Interest Revenue	2019	\$177.18
		2018	\$173.17
		2017	\$228.71
		2016	\$279.24
47-4521-27103	Refund Interest Revenue	2020	(\$35.97)
		Fund Total:	\$19,137.59



From 03-01-2020 To 03-31-2020

trict Fund	Account	Description	Year	Period Revenue
			District Total:	\$81,278.25
			Totals by Year: 2020	(\$163.45)
			2019	\$64,424.58
			2018	\$6,764.94
			2017	\$4,679.40
			2016	\$4,533.01
			2015	\$576.99
			2014	\$241.70
			2013	\$24.16
			2012	\$28.73
			2011	\$25.71
			2010	\$33.17
			2009	\$6.20
			2008	\$2.84
			2007	\$44.79
			2006	\$11.83
			2002	\$36.28

\$1.87 \$5.50

2001



LANE COUNTY

Fund Revenue Distribution For Period

District Fund	Account	Description	Year	Period Revenue
BLACHLY SCH	HOOL DISTRICT 90			
45-40	90 BLACHLY SCHOOL DISTRICT			
	45-4090-27101	Revenue	2019	\$916.05
			2018	\$85.65
			2017	\$53.67
			2016	\$50.02
			2015	\$5.77
			2014	\$2.22
			2013	\$0.20
			2012	\$0.23
			2011	\$0.19
			2010	\$0.25
			2009	\$0.04
			2008	\$0.02
			2007	\$0.25
			2006	\$0.07
			2002	\$0.16
			2001	\$0.01
			1995	\$0.13
	45-4090-27102	Interest Revenue	2019	\$10.71
			2018	\$10.39
			2017	\$13.56
			2016	\$16.84
			2015	\$2.71
			2014	\$1.32
			2013	\$0.14
			2012	\$0.18
			2011	\$0.17
			2010	\$0.25
			2009	\$0.05
			2008	\$0.02
			2007	\$0.36
			2006	\$0.10
			2002	\$0.31
			2001	\$0.02
			1995	(\$0.04)
	45-4090-27103	Refund Interest Revenue	2020	(\$2.35)
			Fund Total:	\$1,169.67



From 03-01-2020 To 03-31-2020

istrict	Fund	Account	Description		Year	Period Revenue
				District	Total:	\$1,169.67
				Totals by Year:	2020	(\$2.35)
					2019	\$926.76
					2018	\$96.04
					2017	\$67.23
					2016	\$66.86
					2015	\$8.48
					2014	\$3.54
					2013	\$0.34
					2012	\$0.41
					2011	\$0.36
					2010	\$0.50
					2009	\$0.09
					2008	\$0.04
					2007	\$0.61
					2006	\$0.17
					2002	\$0.47

\$0.03

\$0.09

2001



LANE COUNTY

Fund Revenue Distribution For Period

District	Fund	Account	Description	Year	Period Revenue
CRESW	ELL SCH	HOOL DISTRICT 40			
	45-404	0 CRESWELL SCHOOL DISTRICT 40			
		45-4040-27101	Revenue	2019	\$14,671.44
				2018	\$1,442.26
				2017	\$899.72
				2016	\$928.71
				2015	\$106.41
				2014	\$42.12
				2013	\$4.06
				2012	\$4.50
				2011	\$3.82
				2010	\$4.59
				2009	\$0.71
				2008	\$0.31
				2007	\$4.68
				2006	\$0.98
				2002	\$2.46
				2001	\$0.13
				1995	\$1.13
		45-4040-27102	Interest Revenue	2019	\$171.48
				2018	\$175.17
				2017	\$227.53
				2016	\$313.34
				2015	\$50.00
				2014	\$25.14
				2013	\$2.73
				2012	\$3.51
				2011	\$3.43
				2010	\$4.63
				2009	\$0.78
				2008	\$0.39
				2007	\$6.38
				2006	\$1.40
				2002	\$4.70
				2001	\$0.25
				1995	(\$0.35)
		45-4040-27103	Refund Interest Revenue	2020	(\$39.47)
				Fund Total:	\$19,069.07



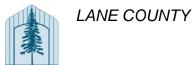
From 03-01-2020 To 03-31-2020

District	Fund	Account	Description	Year	Period Revenue
				District Total:	\$19,069.07
				Totals by Year: 2020	(\$39.47)
				2019	\$14,842.92
				2018	\$1,617.43
				2017	\$1,127.25
				2016	\$1,242.05
				2015	\$156.41
				2014	\$67.26
				2013	\$6.79
				2012	\$8.01
				2011	\$7.25
				2010	\$9.22
				2009	\$1.49
				2008	\$0.70
				2007	\$11.06
				2006	\$2.38
				2002	\$7.16

\$0.38

\$0.78

2001



Fund Revenue Distribution For Period

District	Fund	Account	Description	Year	Period Revenue
CROW-	APPLEG	ATE-LORANE SCHOOL DIS	STRICT 66		
	45-406	6 CROW-APPLEGATE-LO	DRANE SCHOOL DISTRICT 66		
		45-4066-27101	Revenue	2019	\$5,126.33
				2018	\$485.84
				2017	\$291.67
				2016	\$230.91
				2015	\$25.62
				2014	\$9.76
				2013	\$0.94
				2012	\$1.03
				2011	\$0.95
				2010	\$1.17
				2009	\$0.19
				2008	\$0.08
				2007	\$1.33
				2006	\$0.34
				2002	\$0.96
				2001	\$0.05
				1995	\$0.49
		45-4066-27102	Interest Revenue	2019	\$59.91
				2018	\$58.98
				2017	\$73.77
				2016	\$77.91
				2015	\$12.05
				2014	\$5.81
				2013	\$0.63
				2012	\$0.79
				2011	\$0.86
				2010	\$1.20
				2009	\$0.21
				2008	\$0.10
				2007	\$1.81
				2006	\$0.49
				2002	\$1.82
				2001	\$0.10
				1995	(\$0.15)
		45-4066-27103	Refund Interest Revenue	2020	(\$12.72)
				Fund Total:	\$6,461.23



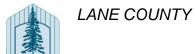
From 03-01-2020 To 03-31-2020

District Fund Account Description Year **Period Revenue District Total:** \$6,461.23 2020 (\$12.72) Totals by Year: 2019 \$5,186.24 2018 \$544.82 2017 \$365.44 2016 \$308.82 2015 \$37.67 2014 \$15.57 2013 \$1.57 2012 \$1.82 2011 \$1.81 2010 \$2.37 2009 \$0.40 2008 \$0.18 2007 \$3.14 2006 \$0.83 2002 \$2.78

\$0.15

\$0.34

2001



District	Fund	Account	Description	Year	Period Revenue
EUGEN	E SCHOO	OL DISTRICT 4J			
	45-4004	EUGENE SCHOOL DISTRICT 4J			
		45-4004-27101	Revenue	2019	\$368,893.58
				2018	\$32,251.78
				2017	\$19,693.84
				2016	\$17,958.47
				2015	\$2,042.88
				2014	\$781.72
				2013	\$73.39
				2012	\$75.60
				2011	\$67.12
				2010	\$83.27
				2009	\$14.08
				2008	\$5.84
				2007	\$92.06
				2006	\$24.09
				2002	\$53.96
				2001	\$2.51
				1995	\$35.44
		45-4004-27102	Interest Revenue	2019	\$4,311.99
				2018	\$3,916.83
				2017	\$4,980.43
				2016	\$6,058.79
				2015	\$959.79
				2014	\$466.67
				2013	\$49.66
				2012	\$58.88
				2011	\$60.25
				2010	\$84.05
				2009	\$15.48
				2008	\$7.37
				2007	\$125.82
				2006	\$34.56
				2002	\$102.94
				2001	\$4.95
				1995	(\$10.89)
		45-4004-27103	Refund Interest Revenue	2020	(\$880.74)
				Fund Total:	\$462,496.46



From 03-01-2020 To 03-31-2020

District Fund Account Description Year **Period Revenue District Total:** \$462,496.46 2020 (\$880.74) Totals by Year: 2019 \$373,205.57 2018 \$36,168.61 2017 \$24,674.27 2016 \$24,017.26 \$3,002.67 2015 2014 \$1,248.39 2013 \$123.05 2012 \$134.48 2011 \$127.37 2010 \$167.32 2009 \$29.56 2008 \$13.21 2007 \$217.88 2006 \$58.65

2002

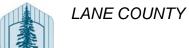
2001

1995

\$156.90

\$7.46

\$24.55



District	Fund	Account	Description	Year	Period Revenue
FERN R	IDGE SC	HOOL DISTRICT 28J			
	45-402	FERN RIDGE SCHOOL DISTRICT 28.	J		
		45-4028-27101	Revenue	2019	\$19,329.72
				2018	\$1,826.92
				2017	\$1,136.52
				2016	\$1,043.55
				2015	\$119.72
				2014	\$45.94
				2013	\$4.46
				2012	\$4.87
				2011	\$4.17
				2010	\$4.98
				2009	\$0.77
				2008	\$0.34
				2007	\$4.90
				2006	\$1.31
				2002	\$3.14
				2001	\$0.16
				1995	\$1.60
		45-4028-27102	Interest Revenue	2019	\$225.97
				2018	\$221.85
				2017	\$287.41
				2016	\$352.11
				2015	\$56.25
				2014	\$27.43
				2013	\$3.03
				2012	\$3.78
				2011	\$3.74
				2010	\$5.03
				2009	\$0.85
				2008	\$0.40
				2007	\$6.71
				2006	\$1.88
				2002	\$5.99
				2001	\$0.32
				1995	(\$0.49)
		45-4028-27103	Refund Interest Revenue	2020	(\$49.66)
				Fund Total:	\$24,685.67



From 03-01-2020 To 03-31-2020

District Fund Account Description Year **Period Revenue District Total:** \$24,685.67 2020 Totals by Year: (\$49.66)2019 \$19,555.69 2018 \$2,048.77 2017 \$1,423.93 2016 \$1,395.66 2015 \$175.97 2014 \$73.37 2013 \$7.49 2012 \$8.65 2011 \$7.91 2010 \$10.01 2009 \$1.62 2008 \$0.74 2007 \$11.61 2006 \$3.19

2002

2001

1995

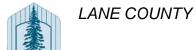
\$9.13

\$0.48

\$1.11



District	Fund	Account	Description	Year	Period Revenue
HARRIS	BURG SC	CHOOL DISTRICT 7			
	45-4055	HARRISBURG SCHOOL DISTRICT/W	/YATT		
		45-4055-27101	Revenue	2002	\$0.01
				1995	\$0.04
		45-4055-27102	Interest Revenue	2002	\$0.02
				1995	(\$0.01)
				Fund Total:	\$0.06
	45-4155	HARRISBURG SCHOOL DISTRICT			
		45-4155-27101	Revenue	2019	\$538.73
				2018	\$66.09
				2017	\$39.80
				2016	\$37.07
				2015	\$4.36
				2014	\$1.67
				2013	\$0.15
				2012	\$0.18
				2011	\$0.15
				2010	\$0.18
				2009	\$0.02
				2008	\$0.01
				2007	\$0.19
				2006	\$0.05
				2002	\$0.03
					\$0.13
				2001	
		45 4455 07400	Interest Devenue	1995	\$0.04
		45-4155-27102	Interest Revenue	2019	\$6.27
				2018	\$8.04
				2017	\$10.05
				2016	\$12.49
				2015	\$2.06
				2014	\$1.00
				2013	\$0.10
				2012	\$0.14
				2011	\$0.14
				2010	\$0.19
				2009	\$0.03
				2008	\$0.01
				2007	\$0.27
				2006	\$0.07
				2002	\$0.26
				2001	\$0.01
				1995	(\$0.01)
		45-4155-27103	Refund Interest Revenue	2020	(\$1.67)
				Fund Total:	\$728.28
	47-4111	HARRISBURG SCHOOL DISTRICT			
		47-4111-27101	Revenue	2019	\$200.52
		47-4111-27102	Interest Revenue	2019	\$2.32
		47-4111-27103	Refund Interest Revenue	2020	(\$0.11)
				Fund Total:	\$202.73




From 03-01-2020 To 03-31-2020

District Fund Account Description Year **Period Revenue** \$931.07 **District Total:** 2020 Totals by Year: (\$1.78)2019 \$747.84 2018 \$74.13 2017 \$49.85 2016 \$49.56 2015 \$6.42 2014 \$2.67 2013 \$0.25 2012 \$0.32 2011 \$0.29 2010 \$0.37 2009 \$0.05 2008 \$0.02 2007 \$0.46 2006 \$0.12 2002 \$0.42

\$0.02

\$0.06

2001



District	Fund	Account	Description	Year	Period Revenue
JUNCTI	ON CITY	SCHOOL DISTRICT 69			
	45-406	9 JUNCTION CITY SCHO	OOL DISTRICT 69		
		45-4069-27101	Revenue	2019	\$21,146.21
				2018	\$1,995.62
				2017	\$1,237.52
				2016	\$1,142.74
				2015	\$96.39
				2014	\$37.19
				2013	\$3.48
				2012	\$3.81
				2011	\$3.23
				2010	\$3.91
				2009	\$0.62
				2008	\$0.25
				2007	\$4.01
				2006	\$1.03
				2002	\$3.31
				2001	\$0.17
				1995	\$2.52
		45-4069-27102	Interest Revenue	2019	\$247.19
				2018	\$242.35
				2017	\$312.97
				2016	\$385.51
				2015	\$45.29
				2014	\$22.18
				2013	\$2.35
				2012	\$2.97
				2011	\$2.90
				2010	\$3.95
				2009	\$0.68
				2008	\$0.32
				2007	\$5.48
				2006	\$1.47
				2002	\$6.31
				2001	\$0.34
				1995	(\$0.77)
		45-4069-27103	Refund Interest Revenue	2020	(\$52.97)
				Fund Total:	\$26,910.53



From 03-01-2020 To 03-31-2020

District Fund Account Description Year **Period Revenue District Total:** \$26,910.53 2020 Totals by Year: (\$52.97) 2019 \$21,393.40 2018 \$2,237.97 2017 \$1,550.49 2016 \$1,528.25 2015 \$141.68 2014 \$59.37 2013 \$5.83 2012 \$6.78 \$6.13 2011 2010 \$7.86 2009 \$1.30 2008 \$0.57 2007 \$9.49 2006 \$2.50

2002

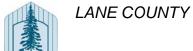
2001

1995

\$9.62

\$0.51

\$1.75



Fund Revenue Distribution For Period From 03-01-2020 To 03-31-2020

District	Fund	Account	Description	Year	Period Revenue
LANE C	OMMUN	ITY COLLEGE			
	48-418	0 LANE COMMUNITY COLLEGE			
		48-4180-27101	Revenue	2019	\$82,749.98
				2018	\$7,913.93
				2017	\$4,924.56
				2016	\$4,518.11
				2015	\$503.95
				2014	\$204.57
				2013	\$19.64
				2012	\$21.71
				2011	\$18.68
				2010	\$22.06
				2009	\$3.50
				2008	\$1.48
				2007	\$22.27
				2006	\$5.82
				2002	\$14.85
				2001	\$0.74
				1995	\$10.88
		48-4180-27102	Interest Revenue	2019	\$967.25
				2018	\$961.11
				2017	\$1,245.42
				2016	\$1,524.31
				2015	\$236.75
				2014	\$122.13
				2013	\$13.29
				2012	\$16.91
				2011	\$16.76
				2010	\$22.27
				2009	\$3.84
				2008	\$1.83
				2007	\$30.45
				2006	\$8.35
				2002	\$28.34
				2001	\$1.47
				1995	(\$3.34)
		48-4180-27103	Refund Interest Revenue	2020	(\$215.12)
				Fund Total:	\$105,938.75



From 03-01-2020 To 03-31-2020

District Fund Account Description Year **Period Revenue District Total:** \$105,938.75 2020 Totals by Year: (\$215.12) 2019 \$83,717.23 2018 \$8,875.04 2017 \$6,169.98 2016 \$6,042.42 2015 \$740.70 2014 \$326.70 2013 \$32.93 2012 \$38.62 2011 \$35.44 2010 \$44.33 2009 \$7.34 2008 \$3.31 2007 \$52.72 2006 \$14.17

2002

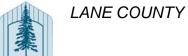
2001

1995

\$43.19

\$2.21

\$7.54



Run: 4/2/2020 10:04:05 AM

Fund Revenue Distribution For Period From 03-01-2020 To 03-31-2020

District	Fund	Account	Description	Year	Period Revenue
LANE ED	UCATIO	ON SERVICE DISTRICT			
	05-0000	LANE EDUCATION SERVICE DISTRI	СТ		
		05-0000-27101	Revenue	2019	\$21,811.80
				2018	\$2,075.82
				2017	\$1,289.25
				2016	\$1,188.23
				2015	\$136.10
				2014	\$52.50
				2013	\$5.01
				2012	\$5.55
				2011	\$4.71
				2010	\$5.69
				2009	\$0.90
				2008	\$0.38
				2007	\$5.96
				2006	\$1.52
				2002	\$3.72
				2001	\$0.19
				1995	\$2.72
		05-0000-27102	Interest Revenue	2019	\$254.94
				2018	\$252.08
				2017	\$326.05
				2016	\$400.85
				2015	\$63.95
				2014	\$31.35
				2013	\$3.40
				2012	\$4.32
				2011	\$4.22
				2010	\$5.75
				2009	\$1.00
				2008	\$0.48
				2007	\$8.15
				2006	\$2.18
				2002	\$7.10
				2001	\$0.38
				1995	(\$0.83)
		05-0000-27103	Refund Interest Revenue	2020	(\$56.32)
				Fund Total:	\$27,899.10



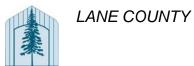
From 03-01-2020 To 03-31-2020

strict	Fund	Account	Description	Yea	ear	Period Revenue
				District Tot	otal:	\$27,899.10
				Totals by Year: 202)20	(\$56.32)
				201)19	\$22,066.74
				201)18	\$2,327.90
				201)17	\$1,615.30
				201)16	\$1,589.08
				201)15	\$200.05
				201)14	\$83.85
				201)13	\$8.41
				201)12	\$9.87
				201)11	\$8.93
				201	010	\$11.44
				200	009	\$1.90
				200	800	\$0.86
				200	007	\$14.11
				200	006	\$3.70
				200	002	\$10.82

\$0.57

\$1.89

2001



District	Fund	Account	Description	Year	Period Revenue
LINCOL	N COUN	TY SCHOOL DISTRI	CT 143		
	45-4143	LINCOLN COUN	TY SCHOOL DISTRICT		
		45-4143-27101	Revenue	2019	\$716.69
				2018	\$70.37
				2017	\$43.79
				2016	\$40.70
				2015	\$4.73
				2014	\$1.79
				2013	\$0.16
				2012	\$0.19
				2011	\$0.17
				2010	\$0.21
				2009	\$0.03
				2008	\$0.01
				2007	\$0.20
				2006	\$0.05
				2002	\$0.12
				2001	\$0.01
				1995	\$0.10
		45-4143-27102	Interest Revenue	2019	\$8.35
				2018	\$8.55
				2017	\$11.07
				2016	\$13.78
				2015	\$2.25
				2014	\$1.09
				2013	\$0.13
				2012	\$0.15
				2011	\$0.16
				2010	\$0.22
				2009	\$0.04
				2008	\$0.01
				2007	\$0.28
				2006	\$0.08
				2002	\$0.23
				2001	\$0.01
				1995	(\$0.03)
		45-4143-27103	Refund Interest Revenue	2020	(\$1.92)
				Fund Total:	\$923.77
	45-4165	LINCOLN COUN	TY SCHOOL DISTRICT 165		
		45-4165-27101	Revenue	2002	\$0.01
				1995	\$0.01
		45-4165-27102	Interest Revenue	2002	\$0.03
				Fund Total:	\$0.05



From 03-01-2020 To 03-31-2020

District	Fund	Account	Description	Year	Period Revenue
				District Total:	\$923.82
				Totals by Year: 2020	(\$1.92)
				2019	\$725.04
				2018	\$78.92
				2017	\$54.86
				2016	\$54.48
				2015	\$6.98
				2014	\$2.88
				2013	\$0.29
				2012	\$0.34
				2011	\$0.33
				2010	\$0.43
				2009	\$0.07
				2008	\$0.02
				2007	\$0.48
				2006	\$0.13
				2002	\$0.39

\$0.02

\$0.08

2001



District	Fund	Account	Description		Year	Period Revenue
LINN-BE	NTON-L	INCOLN ESD				
	45-4170	LINN-BENTON-LINCOLN ESD				
		45-4170-27101	Revenue		2019	\$87.69
					2018	\$8.42
					2017	\$5.26
					2016	\$4.86
					2015	\$0.57
					2014	\$0.21
					2013	\$0.01
					2012	\$0.02
					2011	\$0.02
					2010	\$0.02
					2007	\$0.03 \$0.04
					2006 2002	\$0.01 \$0.02
					1995	\$0.02
		45-4170-27102	Interest Revenue		2019	\$0.99
		45 4170 27102	interest revenue		2018	\$1.04
					2017	\$1.34
					2016	\$1.64
					2015	\$0.24
					2014	\$0.13
					2013	\$0.01
					2012	\$0.02
					2011	\$0.02
					2010	\$0.02
					2007	\$0.03
					2006	\$0.01
					2002	\$0.03
		45-4170-27103	Refund Interest Revenue		2020	(\$0.23)
				Fund	d Total:	\$112.44
				Distric	t Total:	\$112.44
				Totals by Year:	2020	(\$0.23)
					2019	\$88.68
					2018	\$9.46
					2017	\$6.60
					2016	\$6.50
					2015	\$0.81
					2014	\$0.34
					2013	\$0.02
					2012	\$0.04
					2011	\$0.04
					2010	\$0.04
					2007	\$0.06
					2006	\$0.02
					2002	\$0.05
					1995	\$0.03
					1000	ψυ.υ ι



District	Fund	Account	Description	Year	Period Revenue
LOWEL	L SCHO	OL DISTRICT 71			
	45-407	1 LOWELL SCHOOL DISTRICT 71			
		45-4071-27101	Revenue	2019	\$4,301.59
				2018	\$405.80
				2017	\$208.05
				2016	\$181.96
				2015	\$20.51
				2014	\$7.75
				2013	\$0.72
				2012	\$0.86
				2011	\$0.73
				2010	\$0.86
				2009	\$0.14
				2008	\$0.06
				2007	\$0.93
				2006	\$0.24
				2002	\$0.63
				2001	\$0.03
				1995	\$0.43
		45-4071-27102	Interest Revenue	2019	\$50.28
				2018	\$49.27
				2017	\$52.62
				2016	\$61.38
				2015	\$9.66
				2014	\$4.61
				2013	\$0.51
				2012	\$0.67
				2011	\$0.65
				2010	\$0.87
				2009	\$0.15
				2008	\$0.08
				2007	\$1.27
				2006	\$0.34
				2002	\$1.21
				2001	\$0.06
				1995	(\$0.13)
		45-4071-27103	Refund Interest Revenue	2020	(\$9.69)
				Fund Total:	\$5,355.10



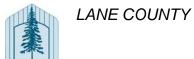
From 03-01-2020 To 03-31-2020

strict	Fund	Account	Description		Year	Period Revenue
				District	Total:	\$5,355.10
				Totals by Year:	2020	(\$9.69)
					2019	\$4,351.87
					2018	\$455.07
					2017	\$260.67
					2016	\$243.34
					2015	\$30.17
					2014	\$12.36
					2013	\$1.23
					2012	\$1.53
					2011	\$1.38
					2010	\$1.73
					2009	\$0.29
					2008	\$0.14
					2007	\$2.20
					2006	\$0.58
					2002	\$1.84

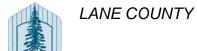
\$0.09

\$0.30

2001



District	Fund	Account	Description	Year	Period Revenue
MAPLET	TON SCH	IOOL DISTRICT 32			
	45-403	2 MAPLETON SCHOOL DISTRICT 32			
		45-4032-27101	Revenue	2019	\$2,570.15
				2018	\$242.71
				2017	\$152.08
				2016	\$139.99
				2015	\$12.52
				2014	\$4.72
				2013	\$0.47
				2012	\$0.53
				2011	\$0.45
				2010	\$0.56
				2009	\$0.09
				2008	\$0.04
				2007	\$0.60
				2006	\$0.16
				2002	\$0.40
				2001	\$0.02
				1995	\$0.32
		45-4032-27102	Interest Revenue	2019	\$30.03
				2018	\$29.49
				2017	\$38.43
				2016	\$47.24
				2015	\$5.88
				2014	\$2.82
				2013	\$0.31
				2012	\$0.42
				2011	\$0.40
				2010	\$0.57
				2009	\$0.09
				2008	\$0.05
				2007	\$0.82
				2006	\$0.22
				2002	\$0.75
				2001	\$0.04
				1995	(\$0.10)
		45-4032-27103	Refund Interest Revenue	2020	(\$6.51)
				Fund Total:	\$3,276.76



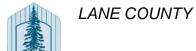
From 03-01-2020 To 03-31-2020

District	Fund	Account	Description	Year	Period Revenue
				District Total:	\$3,276.76
				Totals by Year: 2020	(\$6.51)
				2019	\$2,600.18
				2018	\$272.20
				2017	\$190.51
				2016	\$187.23
				2015	\$18.40
				2014	\$7.54
				2013	\$0.78
				2012	\$0.95
				2011	\$0.85
				2010	\$1.13
				2009	\$0.18
				2008	\$0.09
				2007	\$1.42
				2006	\$0.38
				2002	\$1.15

\$0.06

\$0.22

2001



Run: 4/2/2020 10:04:05 AM

Fund Revenue Distribution For Period From 03-01-2020 To 03-31-2020

District	Fund	Account	Description	Year	Period Revenue
MARCO	LA SCHO	OOL DISTRICT 79J			
	45-4079	MARCOLA SCHOOL DISTRICT 79J			
		45-4079-27101	Revenue	2019	\$3,795.98
				2018	\$358.96
				2017	\$221.93
				2016	\$206.23
				2015	\$23.46
				2014	\$6.16
				2013	\$0.58
				2012	\$0.65
				2011	\$0.55
				2010	\$0.66
				2009	\$0.10
				2008	\$0.04
				2007	\$0.68
				2006	\$0.18
				2002	\$0.47
				2001	\$0.03
				1995	\$0.29
		45-4079-27102	Interest Revenue	2019	\$44.39
				2018	\$43.58
				2017	\$56.11
				2016	\$69.59
				2015	\$11.02
				2014	\$3.68
				2013	\$0.40
				2012	\$0.51
				2011	\$0.49
				2010	\$0.66
				2009	\$0.11
				2008	\$0.06
				2007	\$0.92
				2006	\$0.25
				2002	\$0.89
				2001	\$0.06
				1995	(\$0.09)
		45-4079-27103	Refund Interest Revenue	2020	(\$9.47)
				Fund Total:	\$4,840.11



From 03-01-2020 To 03-31-2020

District Fund Account Description Year **Period Revenue District Total:** \$4,840.11 2020 Totals by Year: (\$9.47)2019 \$3,840.37 2018 \$402.54 2017 \$278.04 2016 \$275.82 2015 \$34.48 2014 \$9.84 2013 \$0.98 2012 \$1.16 2011 \$1.04 2010 \$1.32 2009 \$0.21 2008 \$0.10 2007 \$1.60 2006 \$0.43

2002

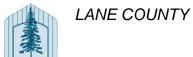
2001

1995

\$1.36

\$0.09

\$0.20



District	Fund	Account	Description	Year	Period Revenue
MCKEN	ZIE SCH	OOL DISTRICT 68			
	45-406	8 MCKENZIE SCHOOL DIS	STRICT 68		
		45-4068-27101	Revenue	2019	\$5,403.98
				2018	\$518.48
				2017	\$322.15
				2016	\$429.21
				2015	\$49.25
				2014	\$19.16
				2013	\$1.86
				2012	\$2.08
				2011	\$1.71
				2010	\$2.07
				2009	\$0.31
				2008	\$0.13
				2007	\$2.20
				2006	\$0.56
				2002	\$1.45
				2001	\$0.07
				1995	\$0.69
		45-4068-27102	Interest Revenue	2019	\$63.16
				2018	\$62.97
				2017	\$81.49
				2016	\$144.79
				2015	\$23.14
				2014	\$11.45
				2013	\$1.26
				2012	\$1.63
				2011	\$1.53
				2010	\$2.09
				2009	\$0.35
				2008	\$0.17
				2007	\$3.00
				2006	\$0.80
				2002	\$2.78
				2001	\$0.15
				1995	(\$0.21)
		45-4068-27103	Refund Interest Revenue	2020	(\$14.62)
				Fund Total:	\$7,141.29



From 03-01-2020 To 03-31-2020

District Fund Account Description Year **Period Revenue District Total:** \$7,141.29 2020 Totals by Year: (\$14.62) 2019 \$5,467.14 2018 \$581.45 2017 \$403.64 2016 \$574.00 2015 \$72.39 2014 \$30.61 2013 \$3.12 2012 \$3.71 2011 \$3.24 2010 \$4.16 2009 \$0.66 2008 \$0.30 2007 \$5.20 2006 \$1.36

2002

2001

1995

\$4.23

\$0.22

\$0.48




Run: 4/2/2020 10:04:05 AM

LANE COUNTY

Fund Revenue Distribution For Period

District	Fund	Account	Description		Year	Period Revenue
MONRO	E SCHO	OL DISTRICT 1J				
	45-4102	MONROE SCHOOL DISTRICT 1J				
		45-4102-27101	Revenue		2019	\$231.69
					2018	\$27.22
					2017	\$10.84
					2016	\$10.17
					2015	\$1.13
					2014	\$0.46
					2013	\$0.05
					2012	\$0.05
					2011	\$0.04
					2010	\$0.05
					2009	\$0.01
					2007	\$0.05
					2006	\$0.01
					2002	\$0.05
					1995	\$0.03
		45-4102-27102	Interest Revenue		2019	\$2.68
					2018	\$3.31
					2017	\$2.76
					2016	\$3.44
					2015	\$0.55
					2014	\$0.28
					2013	\$0.02
					2012	\$0.04
					2011	\$0.04
					2010	\$0.05
					2009	\$0.01
					2007	\$0.07
					2006	\$0.02
					2002	\$0.10
			5.4.4.4.5		1995	(\$0.01)
		45-4102-27103	Refund Interest Revenue		2020	(\$0.55)
				Fund	l Total:	\$294.66
				District	: Total:	\$294.66
				Totals by Year:	2020	(\$0.55)
					2019	\$234.37
					2018	\$30.53
					2017	\$13.60
					2016	\$13.61
					2015	\$1.68
					2014	\$0.74
					2013	\$0.07
					2012	\$0.09
					2012	\$0.08
					2010	\$0.10
					2009	\$0.02
					2007	\$0.12
					2006	\$0.03
					2002	\$0.15
					1995	\$0.02



District	Fund	Account	Description	Year	Period Revenue
OAKRID	GE SCH	OOL DISTRICT 76			
	45-407	6 OAKRIDGE SCHOOL DISTRICT 76			
		45-4076-27101	Revenue	2019	\$4,763.30
				2018	\$440.22
				2017	\$278.40
				2016	\$260.80
				2015	\$29.38
				2014	\$11.12
				2013	\$1.09
				2012	\$1.23
				2011	\$0.97
				2010	\$1.15
				2009	\$0.21
				2008	\$0.09
				2007	\$1.40
				2006	\$0.36
				2002	\$0.94
				2001	\$0.05
				1995	\$0.58
		45-4076-27102	Interest Revenue	2019	\$55.69
				2018	\$53.48
				2017	\$70.40
				2016	\$87.97
				2015	\$13.81
				2014	\$6.64
				2013	\$0.73
				2012	\$0.96
				2011	\$0.87
				2010	\$1.17
				2009	\$0.24
				2008	\$0.10
				2007	\$1.91
				2006	\$0.51
				2002	\$1.79
				2001	\$0.10
				1995	(\$0.18)
		45-4076-27103	Refund Interest Revenue	2020	(\$12.15)
				Fund Total:	\$6,075.33




From 03-01-2020 To 03-31-2020

District Fund Account Description Year **Period Revenue** \$6,075.33 **District Total:** 2020 Totals by Year: (\$12.15) 2019 \$4,818.99 2018 \$493.70 2017 \$348.80 2016 \$348.77 2015 \$43.19 2014 \$17.76 2013 \$1.82 2012 \$2.19 2011 \$1.84 2010 \$2.32 2009 \$0.45 2008 \$0.19 2007 \$3.31 2006 \$0.87 2002 \$2.73

\$0.15

\$0.40

2001



District	Fund	Account	Description	Year	Period Revenue
PLEAS/	ANT HILL	. SCHOOL DISTRICT 1			
	45-400	1 PLEASANT HILL SCHOOL	OL DISTRICT 1		
		45-4001-27101	Revenue	2019	\$12,381.14
				2018	\$1,239.21
				2017	\$757.24
				2016	\$694.38
				2015	\$78.33
				2014	\$29.24
				2013	\$2.78
				2012	\$3.06
				2011	\$2.61
				2010	\$3.30
				2009	\$0.55
				2008	\$0.22
				2007	\$3.57
				2006	\$0.96
				2002	\$2.20
				2001	\$0.12
				1995	\$1.25
		45-4001-27102	Interest Revenue	2019	\$144.71
				2018	\$150.49
				2017	\$191.47
				2016	\$234.27
				2015	\$36.79
				2014	\$17.47
				2013	\$1.87
				2012	\$2.38
				2011	\$2.35
				2010	\$3.32
				2009	\$0.60
				2008	\$0.28
				2007	\$4.88
				2006	\$1.38
				2002	\$4.19
				2001	\$0.23
				1995	(\$0.38)
		45-4001-27103	Refund Interest Revenue	2020	(\$32.77)
				Fund Total:	\$15,963.69



Fund Revenue Distribution For Period From 03-01-2020 To 03-31-2020

District Fund Account Description Year Period Revenue

District Total:		\$15,963.69
Totals by Year:	2020	(\$32.77)
	2019	\$12,525.85
	2018	\$1,389.70
	2017	\$948.71
	2016	\$928.65
	2015	\$115.12
	2014	\$46.71
	2013	\$4.65
	2012	\$5.44
	2011	\$4.96
	2010	\$6.62
	2009	\$1.15
	2008	\$0.50
	2007	\$8.45
	2006	\$2.34
	2002	\$6.39
	2001	\$0.35
	1995	\$0.87



Run: 4/2/2020 10:04:05 AM

LANE COUNTY

Fund Revenue Distribution For Period

District Fund	Account	Description	Year	Period Revenue
SIUSLAW SCHO	OOL DISTRICT 97J			
45-409	97 SIUSLAW SCHOOL DISTRICT 97J			
	45-4097-27101	Revenue	2019	\$25,670.36
			2018	\$2,887.68
			2017	\$1,817.71
			2016	\$1,677.46
			2015	\$190.78
			2014	\$74.55
			2013	\$7.24
			2012	\$8.06
			2011	\$6.94
			2010	\$8.82
			2009	\$1.38
			2008	\$0.52
			2007	\$7.94
			2006	\$2.05
			2002	\$5.05
			2001	\$0.26
			1995	\$3.34
	45-4097-27102	Interest Revenue	2019	\$300.06
			2018	\$350.69
			2017	\$459.70
			2016	\$565.91
			2015	\$89.62
			2014	\$44.49
			2013	\$4.90
			2012	\$6.27
			2011	\$6.22
			2010	\$8.90
			2009	\$1.51
			2008	\$0.65
			2007	\$10.85
			2006	\$2.94
			2002	\$9.65
			2001	\$0.52
			1995	(\$1.03)
	45-4097-27103	Refund Interest Revenue	2020	(\$76.43)
			Fund Total:	\$34,155.56




From 03-01-2020 To 03-31-2020

Totals by Year: 2020 (\$76 2019 \$25,970 2018 \$3,238 2017 \$2,277 2016 \$2,243 2015 \$280 2014 \$119 2013 \$12 2012 \$14 2011 \$13 2010 \$17 2009 \$2 2008 \$1 2007 \$18	istrict	Fund	Account	Description	Year	Period Revenue
2019 \$25,970 2018 \$3,238 2017 \$2,277 2016 \$2,243 2015 \$280 2014 \$119 2013 \$12 2012 \$14 2011 \$13 2010 \$17 2009 \$2 2008 \$1 2007 \$18					District Total	l: \$34,155.56
2018 \$3,238 2017 \$2,277 2016 \$2,243 2015 \$280 2014 \$119 2013 \$12 2012 \$14 2011 \$13 2010 \$17 2009 \$2 2008 \$1 2007 \$18					Totals by Year: 2020	(\$76.43)
2017 \$2,277 2016 \$2,243 2015 \$280 2014 \$119 2013 \$12 2012 \$14 2011 \$13 2010 \$17 2009 \$2 2008 \$1 2007 \$18 2006 \$4					2019	\$25,970.42
2016 \$2,243 2015 \$280 2014 \$119 2013 \$12 2012 \$14 2011 \$13 2010 \$17 2009 \$2 2008 \$1 2007 \$18					2018	\$3,238.37
2015 \$280 2014 \$119 2013 \$12 2012 \$14 2011 \$13 2010 \$17 2009 \$2 2008 \$1 2007 \$18 2006 \$4					2017	\$2,277.41
2014 \$119 2013 \$12 2012 \$14 2011 \$13 2010 \$17 2009 \$2 2008 \$1 2007 \$18 2006 \$4					2016	\$2,243.37
2013 \$12 2012 \$14 2011 \$13 2010 \$17 2009 \$2 2008 \$1 2007 \$18 2006 \$4					2015	\$280.40
2012 \$14 2011 \$13 2010 \$17 2009 \$2 2008 \$1 2007 \$18 2006 \$4					2014	\$119.04
2011 \$13 2010 \$17 2009 \$2 2008 \$1 2007 \$18 2006 \$4					2013	\$12.14
2010 \$17 2009 \$2 2008 \$1 2007 \$18 2006 \$4					2012	\$14.33
2009 \$2 2008 \$1 2007 \$18 2006 \$4					2011	\$13.16
2008 \$1 2007 \$18 2006 \$4					2010	\$17.72
2007 \$18 2006 \$4					2009	\$2.89
2006 \$4					2008	\$1.17
2006 \$4					2007	
					2006	
					2002	

\$0.78

\$2.31

2001




District	Fund	Account	Description	Year	Period Revenue
SOUTH L	LANE SC	CHOOL DISTRICT 45J			
	45-404	5 SOUTH LANE SCHOOL DISTRICT 45	IJ		
		45-4045-27101	Revenue	2019	\$28,048.51
				2018	\$2,821.20
				2017	\$1,771.10
				2016	\$1,707.52
				2015	\$174.70
				2014	\$67.54
				2013	\$6.75
				2012	\$7.22
				2011	\$6.29
				2010	\$7.75
				2009	\$1.22
				2008	\$0.51
				2007	\$8.02
				2006	\$2.06
				2002	\$5.19
				2001	\$0.26
				1995	\$2.82
		45-4045-27102	Interest Revenue	2019	\$327.86
				2018	\$342.64
				2017	\$447.91
				2016	\$576.09
				2015	\$82.08
				2014	\$40.32
				2013	\$4.56
				2012	\$5.63
				2011	\$5.64
				2010	\$7.82
				2009	\$1.34
				2008	\$0.64
				2007	\$10.97
				2006	\$2.95
				2002	\$9.90
				2001	\$0.53
				1995	(\$0.87)
		45-4045-27103	Refund Interest Revenue	2020	(\$75.76)
				Fund Total:	\$36,428.91



Fund Revenue Distribution For Period From 03-01-2020 To 03-31-2020

District Fund Account Description Year Period Revenue

Distric	t Total:	\$36,428.91
Totals by Year:	2020	(\$75.76)
	2019	\$28,376.37
	2018	\$3,163.84
	2017	\$2,219.01
	2016	\$2,283.61
	2015	\$256.78
	2014	\$107.86
	2013	\$11.31
	2012	\$12.85
	2011	\$11.93
	2010	\$15.57
	2009	\$2.56
	2008	\$1.15
	2007	\$18.99
	2006	\$5.01
	2002	\$15.09
	2001	\$0.79
	1995	\$1.95



District	Fund	Account	Description	Year	Period Revenue
SPRING	FIELD S	CHOOL DISTRICT 19			
	45-4019	SPRINGFIELD SCHOOL DIST	TRICT 19		
		45-4019-27101	Revenue	2019	\$99,871.46
				2018	\$9,469.55
				2017	\$5,969.62
				2016	\$5,535.66
				2015	\$624.44
				2014	\$239.92
				2013	\$22.37
				2012	\$25.09
				2011	\$21.45
				2010	\$25.46
				2009	\$3.99
				2008	\$1.69
				2007	\$26.58
				2006	\$6.76
				2002	\$16.56
				2001	\$0.87
				1995	\$14.26
		45-4019-27102	Interest Revenue	2019	\$1,167.38
				2018	\$1,150.02
				2017	\$1,509.68
				2016	\$1,867.60
				2015	\$293.37
				2014	\$143.24
				2013	\$15.14
				2012	\$19.55
				2011	\$19.26
				2010	\$25.71
				2009	\$4.40
				2008	\$2.13
				2007	\$36.33
				2006	\$9.69
				2002	\$31.59
				2001	\$1.73
				1995	(\$4.38)
		45-4019-27103	Refund Interest Revenue	2020	(\$259.43)
				Fund Total:	\$127,908.74



From 03-01-2020 To 03-31-2020

District Fund Account Description Year **Period Revenue** \$127,908.74 **District Total:** 2020 Totals by Year: (\$259.43) 2019 \$101,038.84 2018 \$10,619.57 2017 \$7,479.30 2016 \$7,403.26 2015 \$917.81 2014 \$383.16 2013 \$37.51 2012 \$44.64 2011 \$40.71 2010 \$51.17 2009 \$8.39 2008 \$3.82 2007 \$62.91 2006 \$16.45

2002

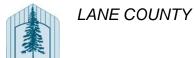
2001

1995

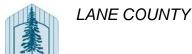
\$48.15

\$2.60

\$9.88



District	Fund	Account	Description	Year	Period Revenue
LANE C	N YTNUC	METROPOLITAN WW SER	DISTICT		
	81-8101	I LC METROPOLITAN W	/W SERVICE DISTRICT		
		81-8101-27101	Revenue	2001	\$0.02
				1995	\$2.01
		81-8101-27102	Interest Revenue	2001	\$0.03
				1995	(\$0.39)
				Fund Total:	\$1.67
				District Total:	\$1.67
				Totals by Year: 2001	\$0.05
				1995	\$1.62



Fund Revenue Distribution For Period From 03-01-2020 To 03-31-2020

District Fund Description Year **Period Revenue** Account **PORT OF SIUSLAW** 75-0000 PORT OF SIUSLAW 75-0000-27101 Revenue 2019 \$963.35 2018 \$91.32 2017 \$57.16 2016 \$53.31 2015 \$6.12 2014 \$2.38 2013 \$0.22 2012 \$0.25 2011 \$0.21 2010 \$0.26 2009 \$0.04 2008 \$0.02 2007 \$0.27 2006 \$0.07 2002 \$0.16 2001 \$0.01 1995 \$0.12 75-0000-27102 Interest Revenue 2019 \$7.16 2018 \$7.23 2017 \$9.43 2016 \$11.74 2015 \$2.03 2014 \$1.02 2013 \$0.10 2012 \$0.13 2011 \$0.13 2010 \$0.17 2009 \$0.02 2008 \$0.01 2007 \$0.24 2006 \$0.06 2002 \$0.20

Refund Interest Revenue

75-0000-27103

\$0.01

(\$0.02)

(\$2.49)

\$1,212.44

2001

1995

2020

Fund Total:




From 03-01-2020 To 03-31-2020

istrict	Fund	Account	Description	<u> </u>	Year	Period Revenue
				District 1	 Γotal:	\$1,212.44
				Totals by Year: 2	2020	(\$2.49)
				2	2019	\$970.51
				2	2018	\$98.55
				2	2017	\$66.59
				2	2016	\$65.05
				2	2015	\$8.15
				2	2014	\$3.40
				2	2013	\$0.32
				2	2012	\$0.38
				2	2011	\$0.34
				2	2010	\$0.43
				2	2009	\$0.06
				2	2008	\$0.03
				2	2007	\$0.51
				2	2006	\$0.13
				2	2002	\$0.36

\$0.02

\$0.10

2001



District	Fund	Account	Description	Year	Period Revenue
WESTER	RN LANE	AMBULANCE DISTRICT			
	65-000	WESTERN LANE AMBU	LANCE DISTRICT		
		65-0000-27101	Revenue	2019	\$4,647.87
				2018	\$440.26
				2017	\$275.04
				2016	\$255.35
				2015	\$29.33
				2014	\$11.46
				2013	\$1.12
				2012	\$1.24
				2011	\$0.77
				2010	\$0.94
				2009	\$0.14
				2008	\$0.06
				2007	\$0.71
				2006	\$0.18
				2002	\$0.33
				2001	\$0.02
				1995	\$0.25
		65-0000-27102	Interest Revenue	2019	\$34.77
				2018	\$34.82
				2017	\$45.32
				2016	\$56.06
				2015	\$9.63
				2014	\$4.83
				2013	\$0.49
				2012	\$0.62
				2011	\$0.45
				2010	\$0.61
				2009	\$0.11
				2008	\$0.05
				2007	\$0.62
				2006	\$0.17
				2002	\$0.39
				2001	\$0.02
				1995	(\$0.05)
		65-0000-27103	Refund Interest Revenue	2020	(\$12.04
				Fund Total:	\$5,841.94



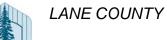
From 03-01-2020 To 03-31-2020

und	Account	Description		Year	Period Revenue
			District	Total:	\$5,841.94
			Totals by Year:	2020	(\$12.04)
				2019	\$4,682.64
				2018	\$475.08
				2017	\$320.36
				2016	\$311.41
				2015	\$38.96
				2014	\$16.29
				2013	\$1.61
				2012	\$1.86
				2011	\$1.22
				2010	\$1.55
				2009	\$0.25
				2008	\$0.11
				2007	\$1.33
				2006	\$0.35
				2002	\$0.72
_	und	und Account	und Account Description	Totals by Year:	District Total: Totals by Year: 2020 2019 2018 2017 2016 2015 2014 2013 2012 2011 2010 2009 2008 2008 2007 2006

\$0.04

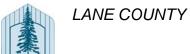
\$0.20

2001



Fund Revenue Distribution For Period From 03-01-2020 To 03-31-2020

OREGON						
District	Fund	Account	Description		Year	Period Revenue
DEARBO	ORN ISLA	AND WATER CONTROL DISTRICT				
	68-9010	DEARBORN ISLAND WATER CONT	ROL DISTRICT			
		68-9010-27101	Revenue		2019	\$14.60
					2018	\$1.43
					2017	\$0.94
					2016	\$1.35
					2015	\$0.15
					2014	\$0.06
					2012	\$0.01
					2011	\$0.01
		68-9010-27102	Interest Revenue		2019	\$0.10
					2018	\$0.08
					2017	\$0.11
					2016	\$0.28
					2015	\$0.02
					2014	\$0.02
		68-9010-27103	Refund Interest Revenue		2020	(\$0.03)
				Fund	l Total:	\$19.13
				Distric	t Total:	\$19.13
				Totals by Year:	2020	(\$0.03)
					2019	\$14.70
					2018	\$1.51
					2017	\$1.05
					2016	\$1.63
					2015	\$0.17
					2014	\$0.08
					2012	\$0.01
					2011	\$0.01



District	Fund	Account	Description		Year	Period Revenue
DEXTER	SANITA	RY DISTRICT				
	74-0000	DEXTER SANITARY DISTRICT				
		74-0000-27101	Revenue		2019	\$40.06
					2018	\$3.29
					2015	\$0.19
					2014	\$0.14
					2013	\$0.01
					2012	\$0.01
					2011	\$0.01
					2010	\$0.01
					2007	\$0.01
		74-0000-27102	Interest Revenue		2019	\$0.30
					2018	\$0.27
					2015	\$0.04
					2014	\$0.05
					2007	\$0.01
		74-0000-27103	Refund Interest Revenue		2020	(\$0.04)
				Fund	d Total:	\$44.36
				Distric	t Total:	\$44.36
				Totals by Year:	2020	(\$0.04)
					2019	\$40.36
					2018	\$3.56
					2015	\$0.23
					2014	\$0.19
					2013	\$0.01
					2012	\$0.01
					2011	\$0.01
					2010	\$0.01
					2007	\$0.02
					2001	φυ.02



LANE COUNTY

Fund Revenue Distribution For Period

District	Fund	Account	Description	Ye	ear	Period Revenue
FERTIL	E DISTRI	CT IMPROVEMENT				
	68-6830	FERTILE DISTRICT IMPROVEMENT				
		68-6830-27101	Revenue	20	019	\$4.62
				20	018	\$0.46
				20	017	\$0.31
				20	016	\$0.29
				20	015	\$0.02
				20	014	\$0.01
		68-6830-27102	Interest Revenue	20	017	\$0.02
				20	016	\$0.02
		68-6830-27103	Refund Interest Revenue	20	020	(\$0.01)
				Fund To	otal:	\$5.74
			ı	District To	otal:	\$5.74
			Totals by	Year: 20	020	(\$0.01)
				20	019	\$4.62
				20	018	\$0.46
				20	017	\$0.33
				20	016	\$0.31
				20	015	\$0.02
				20	014	\$0.01



Run: 4/2/2020 10:04:05 AM

LANE COUNTY

Fund Revenue Distribution For Period

District	Fund	Account	Description	Year	Period Revenue
M S PAF		MUNITY RELATIONS PROGRAM			
	57-0000	M S PARK COMMUNITY RELATI	ONS FEE		
		57-0000-27101	Revenue	2019	
				2018	
				2017	
				2016	
				2015	
				2014	
				2013	
				2012	
				2011	
				2010	
				2009	
				2007	
				2006	
				2002	
				1995	
		57-0000-27102	Interest Revenue	2019	
				2018	
				2017	
				2016	
				2015	
				2014	
				2013	
				2012	
				2011	
				2010	
				2009	
				2007	
				2006	
				2002	
				1995	
		57-0000-27103	Refund Interest Revenue	2020	(\$0.38)
				Fund Tota	l: \$172.78
				District Tota	!: \$172.78
				Totals by Year: 2020	(\$0.38)
				2019	\$136.36
				2018	\$14.58
				2017	\$9.83
				2016	\$9.71
				2015	
				2014	
				2013	
				2012	
				2011	
				2010	
				2009	
				2007	
				2006	
				2002	
				1995	\$0.02



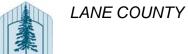
District	Fund	Account	Description		Year	Period Revenue
COBURG	G URBAN	N RENEWAL DISTRICT				_
	50-5006	6 COBURG URBAN RENEWAL AGENC				
		50-5006-27101	Revenue		2019	\$1,158.56
					2018	\$113.23
					2017	\$69.01
					2016	\$62.78
					2015	\$5.28
					2014	\$2.59
					2013	\$0.17
					2012	\$0.30
					2011	\$0.28
					2010	\$0.35
					2009	\$0.06
					2008	\$0.03
					2007	\$0.42
					2006	\$0.10
		50-5006-27102	Interest Revenue		2019	\$8.63
					2018	\$8.98
					2017	\$11.37
					2016	\$13.78
					2015	\$1.72
					2014	\$1.09
					2013	\$0.07
					2012	\$0.15
					2011	\$0.16
					2010	\$0.22
					2009	\$0.05
					2008	\$0.02
					2007	\$0.37
					2006	\$0.09
		50-5006-27103	Refund Interest Revenue		2020	(\$3.01)
				Fund	d Total:	\$1,456.85
				Distric	t Total:	\$1,456.85
				Totals by Year:	2020	(\$3.01)
					2019	\$1,167.19
					2018	\$122.21
					2017	\$80.38
					2016	\$76.56
					2015	\$7.00
					2014	\$3.68
					2013	\$0.24
					2012	\$0.45
					2011	\$0.44
					2010	\$0.57
					2009	\$0.11
					2008	\$0.05
					2007	\$0.79
					2006	\$0.19



LANE COUNTY

Fund Revenue Distribution For Period

District	Fund	Account	Description	Year	Period Revenue
COTTAG	E GROV	E URBAN RENEWAL			
	50-5011	COTTAGE GROVE URBAN RENEWA	L		
		50-5011-27101	Revenue	2002	\$0.49
				2001	\$0.03
		50-5011-27102	Interest Revenue	2002	\$0.59
				2001	\$0.03
				Fund Total:	\$1.14
				District Total:	\$1.14
				Totals by Year: 2002	\$1.08
				2001	\$0.06



Run: 4/2/2020 10:04:05 AM

THE COUNTY


Fund Revenue Distribution For Period

District F	und	Account	Description	Year	Period Revenue
EUGENE U	JRBAN	RENEWAL DOWNTOWN			
5	0-5031	EUGENE URBAN RENEWAL DOWNT	OWN		
		50-5031-27101	Revenue	2019	\$7,223.35
				2018	\$727.71
				2017	\$409.77
				2016	\$391.12
				2015	\$43.86
				2014	\$16.67
				2013	\$1.62
				2012	\$1.78
				2011	\$1.61
				2010	\$1.90
				2009	\$0.29
				2008	\$0.13
				2007	\$2.25
				2006	\$0.57
				2002	\$2.24
				2001	\$0.10
				1995	\$1.94
		50-5031-27102	Interest Revenue	2019	\$54.00
				2018	\$57.50
				2017	\$67.58
				2016	\$85.86
				2015	\$14.38
				2014	\$7.01
				2013	\$0.69
				2012	\$0.88
				2011	\$0.92
				2010	\$1.23
				2009	\$0.21
				2008	\$0.10
				2007	\$1.97
				2006	\$0.53
				2002	\$2.73
				2001	\$0.12
				1995	(\$0.38)
		50-5031-27103	Refund Interest Revenue	2020	(\$18.28)
				Fund Total:	\$9,103.96



District Fund Account Description Year Period Revenue

Distric	t Total:	\$9,103.96
Totals by Year:	2020	(\$18.28)
	2019	\$7,277.35
	2018	\$785.21
	2017	\$477.35
	2016	\$476.98
	2015	\$58.24
	2014	\$23.68
	2013	\$2.31
	2012	\$2.66
	2011	\$2.53
	2010	\$3.13
	2009	\$0.50
	2008	\$0.23
	2007	\$4.22
	2006	\$1.10
	2002	\$4.97
	2001	\$0.22
	1995	\$1.56



District	Fund	Account	Description	Year	Period Revenue
EUGEN	E URBAN	N RENEWAL RIVERFRONT			
	50-503	3 EUGENE URBAN RENE	WAL RIVERFRONT		
		50-5033-27101	Revenue	2019	\$7,836.05
				2018	\$674.97
				2017	\$419.24
				2016	\$364.75
				2015	\$32.99
				2014	\$10.98
				2013	\$1.07
				2012	\$0.91
				2011	\$0.74
				2010	\$0.84
				2009	\$0.13
				2008	\$0.05
				2007	\$0.74
				2006	\$0.19
				2002	\$0.45
				2001	\$0.03
				1995	\$0.58
		50-5033-27102	Interest Revenue	2019	\$58.63
				2018	\$53.31
				2017	\$69.15
				2016	\$80.09
				2015	\$10.82
				2014	\$4.62
				2013	\$0.46
				2012	\$0.46
				2011	\$0.43
				2010	\$0.54
				2009	\$0.09
				2008	\$0.03
				2007	\$0.64
				2006	\$0.17
				2002	\$0.55
				2001	\$0.04
				1995	(\$0.11)
		50-5033-27103	Refund Interest Revenue	2020	(\$18.19)
				Fund Total:	\$9,606.44



From 03-01-2020 To 03-31-2020

District Fund Account Description Year **Period Revenue District Total:** \$9,606.44 2020 Totals by Year: (\$18.19) 2019 \$7,894.68 2018 \$728.28 2017 \$488.39 2016 \$444.84 2015 \$43.81 2014 \$15.60 2013 \$1.53 2012 \$1.37 2011 \$1.17 2010 \$1.38 2009 \$0.22 2008 \$0.08 2007 \$1.38 2006 \$0.36

2002

2001

1995

\$1.00

\$0.07

\$0.47



LANE COUNTY

District	Fund	Account	Description	Year	Period Revenue
SPRING	FIELD E	CONOMIC DEVELOPMENT AGENCY			
	50-505	6 SPRINGFIELD DOWNTOWN URBAI	N RENEWAL		
		50-5056-27101	Revenue	2019	\$2,287.05
				2018	\$219.69
				2017	\$98.08
				2016	\$69.95
				2015	\$7.32
				2014	\$3.51
				2013	\$0.22
				2012	\$0.14
				2011	\$0.14
				2010	\$0.18
				2009	\$0.04
				2008	\$0.01
		50-5056-27102	Interest Revenue	2019	\$17.12
				2018	\$17.37
				2017	\$16.13
				2016	\$15.34
				2015	\$2.40
				2014	\$1.47
				2013	\$0.10
				2012	\$0.07
				2011	\$0.09
				2010	\$0.12
				2009	\$0.02
		50-5056-27103	Refund Interest Revenue	2020	(\$4.79)
				Fund Total:	\$2,751.77
	50-5057		_		
		50-5057-27101	Revenue	2019	\$2,919.43
				2018	\$294.45
				2017	\$167.54
				2016	\$162.50
				2015	\$18.18
				2014	\$7.00
				2013	\$0.63
				2012	\$0.69
				2011	\$0.24
				2010	\$0.28
				2009	\$0.05
				2008	\$0.03
				2007	\$0.41
				2006	\$0.06
		50-5057-27102	Interest Revenue	2019	\$21.81
				2018	\$23.28
				2017	\$27.61
				2016	\$35.67
				2015	\$5.97
				2014	\$2.95
				2013	\$0.26
				2012	\$0.35
				0011	CO 4.4
				2011	\$0.14
				2011 2010	\$0.14 \$0.18



THE STATE OF THE S

Fund Revenue Distribution For Period


From 03-01-2020 To 03-31-2020

District	Fund	Account	Description	Year	Period Revenue
		50-5057-27102	Interest Revenue	2008	\$0.02
				2007	\$0.36
				2006	\$0.06
		50-5057-27103	Refund Interest Revenue	2020	(\$7.47)
			Fund	Total:	\$3,682.72
			District	Total:	\$6,434.49
			Totals by Year:	2020	(\$12.26)
				2019	\$5,245.41
				2018	\$554.79
				2017	\$309.36
				2016	\$283.46
				2015	\$33.87
				2014	\$14.93
				2013	\$1.21
				2012	\$1.25
				2011	\$0.61
				2010	\$0.76
				2009	\$0.15
				2008	\$0.06
				2007	\$0.77

\$0.12



District	Fund	Account	Description		Year	Period Revenue
URBAN	RENEWA	AL AGENCY OF CITY OF FLORENCE				_
	50-5043	FLORENCE URBAN RENEWAL				
		50-5043-27101	Revenue		2019	\$1,579.70
					2018	\$148.35
					2017	\$82.36
					2016	\$65.43
					2015	\$7.01
					2014	\$2.70
					2013	\$0.24
					2012	\$0.24
					2011	\$0.24
					2010	\$0.27
					2009	\$0.04
					2008	\$0.01
					2007	\$0.11
		50-5043-27102	Interest Revenue		2019	\$11.80
					2018	\$11.72
					2017	\$13.59
					2016	\$14.36
					2015	\$2.29
					2014	\$1.16
					2013	\$0.10
					2012	\$0.12
					2011	\$0.14
					2010	\$0.17
					2009	\$0.02
		50 50 40 07400	5 (11 () 5		2007	\$0.10
		50-5043-27103	Refund Interest Revenue		2020	(\$3.68)
				Fund	Total:	\$1,938.59
				District	Total:	\$1,938.59
				Totals by Year:	2020	(\$3.68)
				•	2019	\$1,591.50
					2018	\$160.07
					2017	\$95.95
					2016	\$79.79
					2015	\$9.30
					2014	\$3.86
					2013	\$0.34
						\$0.34
					2012	
					2011	\$0.38
					2010	\$0.44
					2009	\$0.06
					2008	\$0.01
					2007	\$0.21



District	Fund	Account	Description	Year	Period Revenue
VENETA	A URBAN	RENEWAL AGENCY			
	50-506	1 VENETA URBAN RENEW	AL AGENCY		
		50-5061-27101	Revenue	2019	\$2,237.84
				2018	\$207.43
				2017	\$126.25
				2016	\$119.58
				2015	\$14.57
				2014	\$6.11
				2013	\$0.56
				2012	\$0.63
				2011	\$0.55
				2010	\$0.65
				2009	\$0.10
				2008	\$0.04
				2007	\$0.64
				2006	\$0.16
				2002	\$0.38
				2001	\$0.02
				1995	\$0.05
		50-5061-27102	Interest Revenue	2019	\$16.74
				2018	\$16.36
				2017	\$20.80
				2016	\$26.26
				2015	\$4.76
				2014	\$2.58
				2013	\$0.24
				2012	\$0.31
				2011	\$0.31
				2010	\$0.43
				2009	\$0.07
				2008	\$0.03
				2007	\$0.56
				2006	\$0.15
				2002	\$0.46
				2001	\$0.02
				1995	(\$0.01)
		50-5061-27103	Refund Interest Revenue	2020	(\$5.66)
				Fund Total:	\$2,799.97



From 03-01-2020 To 03-31-2020

istrict	Fund	Account	Description	Year	Period Revenue
				District Total:	\$2,799.97
				Totals by Year: 2020	(\$5.66)
				2019	\$2,254.58
				2018	\$223.79
				2017	\$147.05
				2016	\$145.84
				2015	\$19.33
				2014	\$8.69
				2013	\$0.80
				2012	\$0.94
				2011	\$0.86
				2010	\$1.08
				2009	\$0.17
				2008	\$0.07
				2007	\$1.20
				2006	\$0.31
				2002	\$0.84

\$0.04

\$0.04

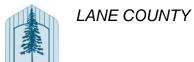
2001



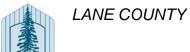
District	Fund	Account	Description	Year	Period Revenue
CRESW	ELL WA	TER CONTROL DISTRICT			
	67-670	7 CRESWELL WATER CO	ONTROL DISTRICT		
		67-6707-27101	Revenue	2019	\$10.48
				2018	\$0.28
				2017	\$0.16
				2016	\$0.16
				2015	\$0.01
		67-6707-27102	Interest Revenue	2019	\$0.03
				Fund Total:	\$11.12
				District Total:	\$11.12
				Totals by Year: 2019	\$10.51
				2018	\$0.28
				2017	\$0.16
				2016	\$0.16
				2015	\$0.01




District	Fund	Account	Description		Year	Period Revenue
JUNCTIO	ON CITY	WATER CONTROL-SPECIAL				_
	68-6836	JUNCTION CITY WATER CONTROL -	SPECIAL DISTRICT			
		68-6836-27101	Revenue		2019	\$105.67
					2018	\$10.91
					2017	\$6.77
					2016	\$6.30
					2015	\$0.75
					2014	\$0.24
					2013	\$0.01
					2012	\$0.02
					2011	\$0.01
					2010	\$0.02
					2007	\$0.03
					2006	\$0.01
					2002	\$0.03
		68-6836-27102	Interest Revenue		2019	\$0.78
					2018	\$0.84
					2017	\$1.12
					2016	\$1.42
					2015	\$0.25
					2014	\$0.11
					2013	\$0.01
					2012	\$0.01
					2011	\$0.01
					2010	\$0.01
					2007	\$0.03
					2006	\$0.01
					2002	\$0.04
		68-6836-27103	Refund Interest Revenue		2020	(\$0.31)
				Fund	d Total:	\$135.10
				Distric	t Total:	\$135.10
				Totals by Year:	2020	(\$0.31)
					2019	\$106.45
					2018	\$11.75
					2017	\$7.89
					2016	\$7.72
					2015	\$1.00
					2013	\$0.35
						\$0.02
					2013	
					2012	\$0.03
					2011	\$0.02
					2010	\$0.03
					2007	\$0.06
					2006	\$0.02
					2002	\$0.07



District		Account	Description		Year	Period Revenue
RIVER R	OAD WA	ATER CONTROL SUBDISTRICT 1				
	68-6845	RIVER ROAD WATER CONTRO	OL SUBDISTRICT 1			
		68-6845-27101	Revenue		2019	\$39.96
					2018	\$3.75
					2017	\$2.47
					2016	\$2.26
					2015	\$0.26
					2014	\$0.10
					2013	\$0.01
					2012	\$0.01
					2011	\$0.01
					2010	\$0.01
					2007	\$0.01
					2002	\$0.01
		68-6845-27102	Interest Revenue		2019	\$0.30
					2018	\$0.30
					2017	\$0.41
					2016	\$0.51
					2015	\$0.09
					2014	\$0.03
					2010	\$0.01
					2007	\$0.01
					2002	\$0.01
		68-6845-27103	Refund Interest Revenue		2020	(\$0.11)
				Fund	l Total:	\$50.42
				District	t Total:	\$50.42
				Totals by Year:	2020	(\$0.11)
					2019	\$40.26
					2018	\$4.05
					2017	\$2.88
					2016	\$2.77
					2015	\$0.35
					2014	\$0.13
					2013	\$0.01
					2013	\$0.01
					2012	\$0.01
					2010	\$0.02
					2007	\$0.02
					2002	\$0.02



District	Fund	Account	Description		Year	Period Revenue
BLUE RI	VER WA	TER DISTRICT				
	67-6705	BLUE RIVER WATER DISTRICT				
		67-6705-27101	Revenue		2019	\$66.38
					2018	\$6.52
					2017	\$3.77
					2016	\$3.54
					2015	\$0.39
					2014	\$0.14
					2013	\$0.01
					2012	\$0.02
					2011 2010	\$0.01 \$0.01
					2010	\$0.01
					2007	\$0.02 \$0.01
					1995	\$0.01
		67-6705-27102	Interest Revenue		2019	\$0.49
		0. 0.00 2. 102	morest nevende		2018	\$0.48
					2017	\$0.64
					2016	\$0.77
					2015	\$0.13
					2014	\$0.05
					2012	\$0.01
					2011	\$0.01
					2010	\$0.01
					2007	\$0.01
					2002	\$0.01
		67-6705-27103	Refund Interest Revenue		2020	(\$0.16)
				Fund	l Total:	\$83.28
				District	t Total:	\$83.28
				Totals by Year:	2020	(\$0.16)
					2019	\$66.87
					2018	\$7.00
					2017	\$4.41
					2016	\$4.31
					2015	\$0.52
					2014	\$0.19
					2013	\$0.01
					2012	\$0.03
					2011	\$0.02
					2010	\$0.02
					2007	\$0.03
					2002	\$0.02
					1995	\$0.01
						Ψ0.01



Run: 4/2/2020 10:04:05 AM

District	Fund	Account	Description	Year	Period Revenue
GLENWO	OOD WA	TER DISTRICT			
	67-6710	GLENWOOD WATER DISTRICT			
		67-6710-27101	Revenue	2019	\$530.62
				2018	\$52.49
				2017	\$34.00
				2016	\$32.74
				2015	\$3.89
				2014	\$1.55
				2013	\$0.15
				2012	\$0.17
				2011	\$0.15
				2010	\$0.18
				2009	\$0.03
				2008	\$0.01
				2007	\$0.22
				2006	\$0.06
				2002	\$0.09
				2001	\$0.01
				1995	\$0.15
		67-6710-27102	Interest Revenue	2019	\$3.96
				2018	\$4.13
				2017	\$5.60
				2016	\$7.21
				2015	\$1.28
				2014	\$0.66
				2013	\$0.06
				2012	\$0.09
				2011	\$0.09
				2010	\$0.12
				2009	\$0.02
				2007	\$0.20
				2006	\$0.06
				2002	\$0.11
				2001	\$0.01
				1995	(\$0.03)
		67-6710-27103	Refund Interest Revenue	2020	(\$1.47)
				Fund Total:	\$678.61



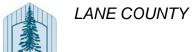
From 03-01-2020 To 03-31-2020

District	Fund	Account	Description	Year	Period Revenue
			District 1	Total:	\$678.61
			Totals by Year: 2	2020	(\$1.47)
				2019	\$534.58
				2018	\$56.62
				2017	\$39.60
				2016	\$39.95
				2015	\$5.17
				2014	\$2.21
				2013	\$0.21
				2012	\$0.26
				2011	\$0.24
				2010	\$0.30
				2009	\$0.05
				2008	\$0.01
				2007	\$0.42
				2006	\$0.12
				2002	\$0.20

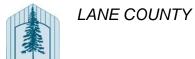
\$0.02

\$0.12

2001



District	Fund	Account	Description		Year	Period Revenue
HECETA						
	67-6715	HECETA WATER PUD				
		67-6715-27101	Revenue		2015	\$1.91
					2014	\$0.74
					2013	\$0.07
					2012	\$0.09
					2011	\$0.08
					2010	\$0.10
					2009	\$0.01
					2007	\$0.10
					2006	\$0.03
					2002	\$0.05
					2001	\$0.01
					1995	\$0.01
		67-6715-27102	Interest Revenue		2015	\$0.62
					2014	\$0.31
					2013	\$0.02
					2012	\$0.04
					2011	\$0.04
					2010	\$0.06
					2009	\$0.01
					2007	\$0.09
					2006	\$0.02
					2002	\$0.06
					2001	\$0.01
		67-6715-27103	Refund Interest Revenue		2020	(\$0.07)
				Fund	l Total:	\$4.41
				District	: Total:	\$4.41
				Totals by Year:	2020	(\$0.07)
					2015	\$2.53
					2014	\$1.05
					2013	\$0.09
					2012	\$0.13
					2011	\$0.12
					2010	\$0.16
					2009	\$0.02
					2007	\$0.19
					2006	\$0.05
					2002	\$0.11
					2001	\$0.02
					1995	\$0.02
					1330	φυ.υ Ι



District F	und Account	Description	Year	Period Revenue
JUNCTION	CITY WATER CONTROL DISTRIC	T		
68	8-6835 JUNCTION CITY WATER	R CONTROL DISTRICT		
	68-6835-27101	Revenue	2019	\$853.13
			2018	\$78.81
			2017	\$48.85
			2016	\$42.97
			2015	\$4.89
			2014	\$1.75
			2013	\$0.15
			2012	\$0.18
			2011	\$0.16
			2010	\$0.21
			2009	\$0.03
			2008	\$0.01
			2007	\$0.22
			2006	\$0.06
			2002	\$0.16
			2001	\$0.01
			1995	\$0.14
	68-6835-27102	Interest Revenue	2019	\$6.38
			2018	\$6.21
			2017	\$8.07
			2016	\$9.44
			2015	\$1.61
			2014	\$0.73
			2013	\$0.07
			2012	\$0.09
			2011	\$0.10
			2010	\$0.13
			2009	\$0.02
			2007	\$0.20
			2006	\$0.05
			2002	\$0.20
			2001	\$0.01
			1995	(\$0.03)
	68-6835-27103	Refund Interest Revenue	2020	(\$2.13)
			Fund Total:	\$1,062.88




From 03-01-2020 To 03-31-2020

istrict	Fund	Account	Description		Year	Period Revenue
				District ¹	Total:	\$1,062.88
				Totals by Year:	2020	(\$2.13)
					2019	\$859.51
					2018	\$85.02
					2017	\$56.92
					2016	\$52.41
					2015	\$6.50
					2014	\$2.48
					2013	\$0.22
					2012	\$0.27
					2011	\$0.26
					2010	\$0.34
					2009	\$0.05
					2008	\$0.01
					2007	\$0.42
					2006	\$0.11
					2002	\$0.36

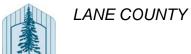
\$0.02

\$0.11

2001




District	Fund	Account	Description		Year	Period Revenue
MARCO	LA WATE	ER DISTRICT				
	67-6725	MARCOLA WATER DISTRICT				
		67-6725-27101	Revenue		2019	\$36.88
					2018	\$3.43
					2017	\$2.09
					2016	\$1.93
					2015	\$0.22
					2014	\$0.09
					2013	\$0.01
					2012	\$0.01
					2011	\$0.01
					2010	\$0.01
					2007	\$0.01
					2002	\$0.01
		67-6725-27102	Interest Revenue		2019	\$0.28
					2018	\$0.29
					2017	\$0.33
					2016	\$0.44
					2015	\$0.07
					2014	\$0.03
					2007	\$0.01
		67 6705 97499	Defined Interest Devices		2002	\$0.01
		67-6725-27103	Refund Interest Revenue		2020	(\$0.09)
				Fund	l Total:	\$46.07
				Distric	t Total:	\$46.07
				Totals by Year:	2020	(\$0.09)
				•	2019	\$37.16
					2018	\$3.72
					2017	\$2.42
					2016	\$2.37
					2015	\$0.29
					2014	\$0.12
					2013	\$0.01
					2012	\$0.01
					2012	\$0.01
					2010	\$0.01
					2010	\$0.01
					2007	
					2002	\$0.02



District	Fund	Account	Description		Year	Period Revenue
MCKEN	ZIE PALI	SADES WATER SUPPLY CORP				
	67-6727	MCKENZIE PALISADES WATER	SUPPLY CORP			
		67-6727-27101	Revenue		2019	\$18.60
					2018	\$1.81
					2017	\$1.12
					2016	\$1.06
					2015	\$0.11
					2014	\$0.03
		67-6727-27102	Interest Revenue		2019	\$0.15
					2018	\$0.11
					2017	\$0.16
					2016	\$0.22
					2015	\$0.02
					2014	\$0.01
		67-6727-27103	Refund Interest Revenue		2020	(\$0.04)
				Fund	d Total:	\$23.36
				Distric	t Total:	\$23.36
				Totals by Year:	2020	(\$0.04)
					2019	\$18.75
					2018	\$1.92
					2017	\$1.28
					2016	\$1.28
					2015	\$0.13
					2014	\$0.04



District	Fund	Account	Description	Year	Period Revenue
RAINBO	W WATE	R & FIRE DISTRICT			
	67-673	RAINBOW WATER & FIRE DISTRICT			
		67-6735-27101	Revenue	2019	\$4,474.97
				2018	\$419.56
				2017	\$267.84
				2016	\$252.82
				2015	\$29.43
				2014	\$10.85
				2013	\$1.08
				2012	\$1.20
				2011	\$1.02
				2010	\$1.16
				2009	\$0.17
				2008	\$0.08
				2007	\$1.26
				2006	\$0.28
				2002	\$0.72
				2001	\$0.04
				1995	\$0.46
		67-6735-27102	Interest Revenue	2019	\$33.48
				2018	\$33.17
				2017	\$44.18
				2016	\$55.54
				2015	\$9.65
				2014	\$4.56
				2013	\$0.46
				2012	\$0.60
				2011	\$0.58
				2010	\$0.75
				2009	\$0.13
				2008	\$0.06
				2007	\$1.10
				2006	\$0.26
				2002	\$0.88
				2001	\$0.05
				1995	(\$0.09)
		67-6735-27103	Refund Interest Revenue	2020	(\$11.63)
				Fund Total:	\$5,636.67



From 03-01-2020 To 03-31-2020

rict Fund	Account	Description	Year	Period Revenue
			District Total:	\$5,636.67
			Totals by Year: 2020	(\$11.63)
			2019	\$4,508.45
			2018	\$452.73
			2017	\$312.02
			2016	\$308.36
			2015	\$39.08
			2014	\$15.41
			2013	\$1.54
			2012	\$1.80
			2011	\$1.60
			2010	\$1.91
			2009	\$0.30
			2008	\$0.14
			2007	\$2.36
			2006	\$0.54
			2002	\$1.60

\$0.09

\$0.37

2001



District Fu	nd Acc	count	Description	Year	Period Revenue
RIVER ROAI	D WATER	DISTRICT			
67-	-6740 R	RIVER ROAD WATER DISTRICT			
		6740-27101	Revenue	2019	\$2,998.96
				2018	\$288.49
				2017	\$179.61
				2016	\$168.07
				2015	\$19.31
				2014	\$7.50
				2013	\$0.72
				2012	\$0.81
				2011	\$0.67
				2010	\$0.81
				2009	\$0.13
				2008	\$0.06
				2007	\$0.86
				2006	\$0.23
				2002	\$0.61
				2001	\$0.03
				1995	\$0.56
	67-	6740-27102	Interest Revenue	2019	\$22.47
				2018	\$22.81
				2017	\$29.59
				2016	\$36.92
				2015	\$6.33
				2014	\$3.17
				2013	\$0.32
				2012	\$0.41
				2011	\$0.39
				2010	\$0.53
				2009	\$0.09
				2008	\$0.05
				2007	\$0.75
				2006	\$0.21
				2002	\$0.74
				2001	\$0.04
				1995	(\$0.11)
	67-	6740-27103	Refund Interest Revenue	2020	(\$7.84)
				Fund Total:	\$3,784.30



From 03-01-2020 To 03-31-2020

District Fund Account Description Year **Period Revenue District Total:** \$3,784.30 2020 Totals by Year: (\$7.84)2019 \$3,021.43 2018 \$311.30 2017 \$209.20 2016 \$204.99 2015 \$25.64 2014 \$10.67 2013 \$1.04 2012 \$1.22 2011 \$1.06 2010 \$1.34 2009 \$0.22 2008 \$0.11 2007 \$1.61 2006 \$0.44 2002 \$1.35

\$0.07

\$0.45

2001



From 03-01-2020 To 03-31-2020 District Fund Description Year **Period Revenue** Account **SHANGRI LA WATER DISTRICT** 67-6900 SHANGRI LA WATER DISTRICT 67-6900-27101 Revenue 2019 \$161.95 2018 \$15.36 2017 \$9.68 2016 \$9.01 2015 \$1.04 2014 \$0.40 2013 \$0.04 2012 \$0.04 2011 \$0.03 2010 \$0.04 67-6900-27102 Interest Revenue 2019 \$1.18 2018 \$1.25 2017 \$1.60 2016 \$1.98 2015 \$0.35 2014 \$0.16 2013 \$0.01 2012 \$0.02 2011 \$0.02 2010 \$0.02 67-6900-27103 Refund Interest Revenue 2020 (\$0.41) **Fund Total:** \$203.77 District Total: \$203.77 Totals by Year: 2020 (\$0.41) 2019 \$163.13 2018 \$16.61 2017 \$11.28 2016 \$10.99 2015 \$1.39 2014 \$0.56 2013 \$0.05

\$0.06

\$0.05 \$0.06

2012

2011





From 03-01-2020 To 03-31-2020

istrict	Fund	Account	Description	Year	Period Revenue
				Report Total:	\$1,649,009.38
				Totals by Year: 2020	(\$491,263.61)
				2019	\$1,669,974.11
				2018	\$180,420.78
				2017	\$127,660.75
				2016	\$128,595.14
				2015	\$18,424.47
				2014	\$8,616.74
				2013	\$870.46
				2012	\$886.84
				2011	\$821.72
				2010	\$1,054.52
				2009	\$168.59
				2008	\$75.00
				2007	\$1,235.49
				2006	\$334.51
				2002	\$983.59

(End of Report)

\$50.28

\$100.00